

www.thermostat-recycle.org

April 1, 2012

## VIA EMAIL

Ms. Debbie Raphael, Director Department of Toxic Substances Control 10001 I Street Sacramento, CA 95814

Subject: Thermostat Recycling Corporation's 2011 Annual Report for California

Dear Ms. Raphael:

Attached is TRC's annual collection report for calendar year 2011. TRC has made its best effort to provide a comprehensive report on its efforts to promote the collection program in California and improve the program's environmental outcomes. A copy of this report may be found on TRC's website at: <u>http://www.thermostat-recycle.org/media/index</u>.

While results are encouraging, much work remains. The program built upon 2010's growth and increased the number of thermostats recovered from California collection locations by nearly 50%.

TRC continues to aggressively market its program in California and the attached report describes a number of modifications to the program in an effort to increase the number of mercury switch thermostats recovered from California in 2012.

Sincere Regards,

fle

Mark Tibbetts Executive Director

Cc: TRC Member Representatives

## **Collection Data**

Table 1: 2011 California Collections by Brand								
	Thermostats	Switches	Lbs Mercury					
Honeywell	13,732	28,465	176.48					
White Rogers	1,994	2,717	16.85					
GE	116	318	1.97					
Bard	79	250	1.55					
Burnham	9	19	0.12					
Carrier	955	3,174	19.68					
Chromalox	6	20	0.12					
ClimateMaster	24	72	0.45					
Crane	-	-	-					
Empire Comfort	3	3	0.02					
Goodman	33	75	0.47					
WW Grainger	5	10	0.06					
Hunter	3	3	0.02					
Invensys	377	448	2.78					
ITT	102	109	0.68					
Lear Siegler	4	6	0.04					
Lennox	166	346	2.15					
Lux	336	410	2.54					
Marley-Wylain	2	3	0.02					
McQuay	33	99	0.61					
Nordyne	27	76	0.47					
PSG	23	53	0.33					
Rheem	122	367	2.28					
Sears	32	36	0.22					
Тасо	-	-	-					
Thomas & Betts	1	2	0.01					
TPI	3	6	0.04					
Trane	247	788	4.89					
Uponor	-	-	-					
Valliant	-	-	-					
York / JCI	90	275	1.71					
<u>Noms (orphans)</u>	173	419	2.60					
Whole Thermsotat								
Total	18,697	38,569	239					
Switches (removed)		2,534	15.71					
Switches		41,103	254.84					
Total Thermo	stats		19,927					

## Concerns Data Table 1: 2011 California Collections by Brand

From California collection locations TRC recovered 255.84 pounds of mercury from 18,697 intact mercury thermostats and 2,534 mercury switches removed from thermostats.

Based upon 2011 returns, TRC estimates there are 2.05 switches per thermostat recovered from California. The 2,534 switches likely represent an additional 1,230 thermostats.

TRC recovered 16,529 thermostats from HVAC wholesale distributor collection locations, 1,403 from HVAC contractors and 765 from HHW locations in California. TRC received no thermostats from California retail locations in 2011.

## Waste Mercury-Added Thermostat Management

Bins with waste mercury-switch thermostats are received at the fulfillment/processing center in Golden Valley, Minnesota. The facility is owned and operated by Honeywell International under contract with TRC.

Bins are received at the loading dock and sent to the TRC processing area. The bin and plastic liner are opened and the contents are identified, sorted,

and tallied. The following data is recorded for each bin returned and processed: bin number, business name (location name), city, state, zip code, date returned, number of thermostats and

mercury switches by manufacturer and any non-conforming material. The bin is returned to the location that sent it in with a new pre-paid address label within 72 hours of receipt. The thermostats are stored and staged in a plastic lined carton in a storage area for final processing. The containers are dated and processed in order received, first in-first out.

The containers are returned from the storage area to the TRC processing area to have the mercury switches removed from the plastic housing. Universal Waste Regulations require the disposal of waste within 12 months of generation. TRC's processor requires that the disposal occur within 6 months of generation and TRC follows the more stringent requirement. Small quantities of thermostats are removed from the container, which is then closed again, and placed at the switch removal workstation on a tray that contains any potential mercury spillage. The switches are removed from the thermostats and placed into a 2 quart container at the work station. In the event that a switch breaks and mercury spills the work area is designed to contain the spillage and the operators are trained in the clean-up and disposal of mercury. TRC processing area is equipped with special mercury vacuum cleaners and the work area is vacuumed at the end of the work day to assure that any spillage is cleaned up and not left to evaporate.

The 2 quart container is emptied into a special 55 gallon drum which is labeled and dated according to regulations. The drum is sealed with a band and is only opened when contents are being added to it. Special negative pressure venting assures any fumes are drawn away and vented when the drum is opened.

The 55 gallon drum is then shipped to Bethlehem Apparatus Corporation in Hellertown, Pennsylvania for final processing of the mercury switches. Bethlehem Apparatus meets or exceeds all local, state, federal regulations for the management of the product. Bethlehem's approvals for mercury recovery/recycling include:

- EPA identification No. PAD002390961 (Bethlehem Apparatus Co., Inc.)
- EPA BDAT Requirement satisfied by all recovery operations
- CERCLA (Comprehensive Environmental Response Compensation and Liability Act)
- Pennsylvania Department of Environmental Protection

The facilities' processing follows all EPA guidelines and regulations. TRC has a facility license from Hennepin County Minnesota for the operation of the TRC. Honeywell, Inc. has a Hazardous Waste Generator license from Hennepin County. All persons who handle mercury thermostats as part of the TRC operation receive training in the handling of Hazardous Waste and Universal Waste.

# **Program Education and Outreach**

TRC marketing and promotion efforts targeted key audiences in California. TRC's objectives are to raise awareness of California's mercury thermostat law and to encourage the recycling of waste mercury thermostats. Below is a summary of many of the activities and the channels TRC utilized to support of this effort.


**Development of Written Materials and Signage for Collection Points and Key stakeholders**—TRC maintains on its website (<u>www.thermostat-recycle.org</u>) a Promotional **Exhibit 1: Examples of Toolkit Items** 

Toolkit which contains templates of a number of items for collection points to download and reproduce. In 2011 TRC **added three new** items to the toolkit. The new items include two posters and two versions of a point-of-sale card.

# Poster Advertisement Image: Construction of the second o

In addition to the templates on TRC's website, TRC placed the new window cling (ideal for the entrances of collection locations) into inventory along with the two new 11 x 17 posters and a postcard. TRC provided the cling and a copy of the "law" poster (or previous versions) to all California locations that ordered a new or additional bin in 2011. TRC actively promotes the availability of these items and will provide these materials to any participating collection location or HVAC contractor. These items are also distributed at trade shows. Finally, TRC provided copies of these materials to DTSC staff in support of the Department's educational efforts.

## Exhibit 2: Examples of New Print Collateral



#### Window Cling



## . .

**Wholesaler Recruitment/Engagement**—All HVAC wholesale distributors with physical locations in California are required to act as a collection point for waste mercury thermostats and promote the availability of thermostat recycling at their location(s).

In an effort to increase the level of participation among California distributors TRC employed the following tactics:

- Direct engagement: TRC determined the most efficient and effective means of engaging distributors is <u>not</u> at the branch location level. TRC staff specifically targeted decision makers of distributors with multiple California locations in 2011. The primary message was it is the law and the Department is taking steps to enforce. TRC used industry meetings, member contacts, and other tactics to identify and contact decision makers at distributors.
- Creating competitive pressure: The distribution business is highly competitive and TRC used that to engage competitors. Marketing and media efforts highlighted certain distributors' participation in an effort to engage their competitors. Placing the logos of distributors on TRC's website is one of the best examples of this effort.
- Pushing contractors to collection locations: Paid and earned media emphasized to contractors to ask their distributors to collect; if distributors' customers request the service it is more likely they will offer it.

The following summarizes a few key projects conducted in 2011 targeting distributors.

- In partnership with Heating Airconditioning Refrigeration Distributors International (HARDI), TRC launched the inaugural *Mercury Thermostat Recycling Awards* in **May**. The awards were intended to incent participation in the program by recognizing the distributor(s) that recovered the most mercury thermostats and/or developed innovative strategies to promote the program at its location(s). The program was widely promoted by HARDI to its members and within the industry trade press. TRC also developed custom promotional materials for HARDI members and templates of those materials are available on TRC's website. The awards were presented at HARDI's annual meeting in **October**. California distributors **USACD** and **Baker Distributing** were among the winners.
- TRC placed a 5x7full-color insert in *HVACR Business* magazine (for greater detail see the advertising section below). TRC included the logos of several California distributors that have supported the program beyond the minimums in the law. California distributors **USACD, Baker Distributing, Goodman Distribution, and RE Michel** provided art to TRC.
- Following the Department's recommendation that TRC "pull" bins from collection locations, TRC sent correspondence (see Appendix A and B) to all California collection locations in **July** that had 1) never returned the bin or 2) had not returned the bin within the last 12 months.<sup>1</sup> TRC included a copy of its window cling sticker in the mailing to promote the availability of materials to participating collection locations.
- TRC added a scrolling bar with the logo of "collection partners" to its website. Several California distributors agreed to provide art to TRC.

<sup>&</sup>lt;sup>1</sup> The impact of the mailing was significant as evidenced by the spike in returns in August.

**Retailer Engagement**— TRC continued to encourage large national retailers to participate in the program. During the implementation of San Louis Obispo County's retail ordinance, TRC again availed the program to large retailers.

### Summary of Additional Education and Outreach by Channel

TRC conducted an array of activities intended to raise awareness of California's mercury thermostat disposal ban, mandatory HVAC contractor recycling, and the ease of compliance through TRC's collection program.

**Website**—TRC's maintains <u>www.thermostat-recycle.org</u>. The website contains participation forms, the previously mentioned outreach toolkit, safety and shipping information, media releases, and reports. The website includes a location search utility that provides for an easy search by zip-code of locations that have ordered TRC collection containers. TRC also promotes its national collection partners by scrolling their corporate logos on the homepage. In **September** TRC completed a *search engine optimization* (SEO) of its website. The objective of the SEO was to increase website traffic by making TRC easier to find on the internet. For instance if a person searches on the term "mercury thermostat recycling" or "thermostat recycling" the first search result in Google is TRC's website. The optimization nearly doubled TRC's monthly website traffic and also markedly shifted the manner in which the site is found, as a higher percentage are now finding TRC through "organic search."

**Earned Media**— TRC generated considerable positive media attention in 2011. TRC made a concerted effort in 2011 to generate stories on the program. Most notable was the four-page article in *The Air Conditioning, Heating, and Refrigeration News (The News)* which included a TRC provided table on mercury thermostat laws. *The News* is one of the leading industry publications.

	Publication/Website	Month	Coverage	<b>Readership/Reach</b>
The National Demolition Association	Air Conditioning, Heating & Refrigeration News	January	Article on thermostat recycling and TRC	111,000
(NDA) also	RSES Journal	January	TRC & HARDI partnership	18,000
ran a multi-	HVACR Business	April	Guest Column thermostat recycling	33,000
page article	Indoor Comfort News	June		25,000
authored by	Air Conditioning Today	June	2010 TRC annual report	n/a
TRC's	ACCA-Hot Air! Blog	July	TRC program	n/a
executive director on the	Wholesale Observations (HARDI)	July	TRC program	n/a
proper	Demolition Magazine	July/August	Proper management of mercury	n/a
management	Indoor Comfort News	July	2010 TRC annual report	25,000
-	1800recycling.com	September	Recycling old thermostats	N/A
of mercury	Contracting Business	October	Thermostat recycling awards	29,000
containing	Indoor Comfort News	October	USACD thermostat recycling	n/a
products found	Supply House Times	October	Thermostat recycling awards	12,800
in residential				

and commercial structures in the June/July issue of Demolition Magazine. Select reprints of

these articles may be found on TRC's website at <u>http://www.thermostat-recycle.org/media/index</u> and have also been included in the Appendix.

## Paid Advertising

**ACCA Sponsorship**—TRC sponsored the Air Conditioning Contractors of America (ACCA) 2011 Contracting Week in Nashville, Tennessee, **October** 18-21. The sponsorship included TRC's logo on attendee bags, the inclusion of TRC promotional materials in the bag, and TRC's logo on ACCA's website and signage at the event.

**Trade channel web-based advertising**— TRC developed new rotating banner advertisements and ran them (Exhibit 3) on the websites <u>contractingbusiness.com</u> (160x600 skyscraper) and <u>hvac-talk.com</u> (300x250 medium rectangle) during the months of **April, May, September** and **October**. Together, the websites average 1.8 million pages views and 280,000 unique visitors per month. HVAC-Talk.com, an online discussion community, boasts 122,000 registered users.

TRC strategically placed ads to coincide with the spring and fall HVAC business cycles. While the ads were featured, 701,528 impressions were delivered and 522 clicks on the advertisements were recorded. In September and October, clicks from HVAC-Talk.com ads accounted for 3% of TRC's website traffic.



Exhibit 3: Web Banner Advertisement (300 x 250 version)

**Facebook and Google**— TRC developed and deployed a Social Media strategy that leveraged the power of Google and the popularity of Facebook. The campaign, which ran from **September** through **December**, geo-targeted contractors and consumers in California and other states with mercury thermostat disposal bans in an effort to create awareness and increase thermostat collections.

Ads (See Exhibit 4) were developed with variable messages targeting both audiences. Advertisements appeared on Google search results pages after an individual searched terms related to TRC's mission (E.g. thermostat replacement, contracting recycling regulations, mercury thermostat recycling, programmable thermostats, etc.). Similarly, the Facebook campaign targeted users over 18 who "like" industry-relevant topics or organizations (i.e. renovating, renovators, HVAC, HVAC Technicians, home repair, etc.)

The campaign resulted in over **340,000 impressions** on Google and **8.1 million impressions** on Facebook.



Exhibit 4: Examples of Google and Facebook Advertisements


**Tip-In Insert in HVAC Trade Press**—TRC placed a 5x7 color insert in the **April** and **October** issues of *HVACR Business* (see Exhibit 5). The insert was included in issues received by approximately 12,000 subscribers in states with mercury thermostat disposal bans (including California). This enabled TRC to incorporate the message, "It's something you gotta do, because it's the law."

#### Exhibit 5: HVACR Business Insert



**2011 IHACI Summer Energy Savings Guide**, *Los Angeles Daily News*—TRC ran a full-page color advertisement in the guide (Exhibit 6). The guide reached over 400,000 readers of the *Daily News* and featured editorial and emphasis on quality installation practices, utility programs, and energy savings.

Exhibit 6: LA Daily News Advertisement



*Indoor Comfort News* Advertising—TRC placed a quarter-page advertisement in the April, August, and November issues. *Indoor Comfort News (ICN)* has been published by the Institute of Heating and Air Conditioning Industries, Inc. (IHACI) since 1955 as a tool for attaining the trade association's goal of educating and promoting HVACR industry. *ICN's* audience includes

contractors, distributors, and manufacturers. Total circulation is 25,000 with a readership estimated over 100,000. California circulation is approximately 17,000.



#### Exhibit 7: ICN Advertisement

Tradeshows—TRC attended and exhibited at the following trade shows:

**January 31-February 2:** AHRExpo. Las Vegas. AHRExpo is the largest national trade show for the HVACR industry. TRC staff exhibited and promoted the program to HVAC contractors, manufacturers and distributors. The show had a total registered attendance of over 53,000.

**February 15–17:** Air Conditioning Contractors of America Indoor Air Expo, San Antonio, Texas. Representatives from over 200 HVAC contracting businesses attended the show.

**March 1:** Plumbing, Heating Cooling Contractors of Greater Los Angles, California. The "Flow Expo" was held at the Long Beach Convention Center and was attended by over 5,000 industry professionals.

**May 22-26:** Oil and Energy Service Professionals. Hershey, PA. This was OESP's annual convention and trade show. Nearly 2,700 HVAC professionals attended this show, which targeted service managers for HVAC firms that install and repair oil fired furnaces. TRC sponsored this event and its logo was displayed on event signage and website.

**September 27-29:** North American Hazardous Materials Management Association (NAHMMA), Portland, Oregon. This was NAHMMA's annual meeting. TRC exhibited and co-presented with a HARDI representative.

**October 23-26:** Heating Airconditioning and Refrigeration Distributors International (HARDI). Maui, Hawaii. TRC exhibited and participated in the "Booth Program," which provides for 1-on-1 sessions with senior executive staff from HARDI member companies. This event targeted representatives of approximately 80% of the wholesale market for HVACR products. TRC also presented the inaugural Thermostat Recycling Award to three HVACR distributors recognizing their support of the program.

**November 16:** Institute of Heating and Air Conditioning Industries, Inc. (IHACI) **Pasadena, California**. IHACI's trade show is attended by over 5,000 HVAC professionals; this show is the largest annual California trade show for the industry.

**Public Service Announcement**— TRC developed a new 30 second public service announcement in 2011 reflecting changes to the Energy Star program.

#### California

Did you know that by turning down your thermostat by ten to fifteen degrees for eight hours a day you could save ten percent a year on energy bills? That's according to The US Department of Energy. Installing a programmable thermostat makes this easy.

But remember many older thermostats contain mercury, and if you replace one, you must recycle it--it's California law. The good news is there are recycling locations all over the state. Go to thermostat dash recycle dot O R G to know more.

In **August** TRC requested (See Appendix D) radio stations serving the California market air the PSA. TRC monitored the airtime of the PSA through **December**. While the monitoring doesn't cover all stations within California, it does provide data on the frequency and audience for the PSA, particularly in larger markets.

Market	Stations	Audience Total
Bakersfield	KRAB, KDFO	5,600
Los Angles	KFRG	9,300
San Fransco	KLIV	74,400
	KGB, KHTS,	
	KIOZ, KMYI,	
San Deigo	KUSS	268,300
Fresno	KJZN	59,500
	Total	417,100

#### Exhibit 8: PSA Summary:

**Stakeholder Outreach**— TRC sent correspondence followed by a direct appeal via telephone (See Appendix E) to over **40** California trade groups in **August and September**. TRC targeted the California chapters of **Plumbing Heating Cooling Contractors Association** and **Sheet Metal and Air Conditioning Contractors' National Association**. TRC sent similar correspondence to the **Northern CA Mechanical Contractors Association** and the Airconditioning, Refrigeration and Mechanical Contractors Association of Southern California. The California chapters of the National Association of Residential Property Managers, Building Owners and Managers Association, and California Apartment Association also received correspondence. Attached to the correspondence was a simple media release for use in association publications.

## **Operational Enhancements**

TRC made a number of enhancements to its operations in 2011. Some enhancements include:

- To facilitate compliance with the one-year accumulation regulation and speed bin returns, TRC began including an adhesive label to record the accumulation start date in each container. TRC modified the label on the exterior of the bin to include the admonition to return bin within one year of receipt. TRC also updated instructions provided with every new and returned recycling container to explicitly require locations to record the accumulation start date and return the container within one year that date
- To improve customer service TRC began to directly handle customer service calls at program's HQ and included the new toll-free number and email address on instructions provided in each bin. This toll-free number was also provided in all correspondence to California distributors. The new number and email helpline was added to the footer and contact us page on TRC's website. TRC's goal is to return all calls and emails within one business day. TRC is also maintaining a log of all calls to ensure quality of service and that issues are resolved appropriately and in a timely manner.
- TRC updated the participation forms to capture more information from the collection location at the time the bin is ordered. **TRC is also now accepting orders via email and fax,** in an effort to both ease and speed up the order process. TRC also began explicitly offering to invoice bin fees. TRC found this is particularly helpful to larger distributors ordering multiple bins.
- Implemented a new data management system that provides for timely updates to collection location information on the website. TRC also modified the bin order process. All orders are now initially processed by TRC staff at the corporate office. This change results in faster processing of orders and fewer errors in processing and data entry.
- Engaged directly with several wholesale distributors with multiple locations in California to **update location information in the program's location database**. Maintaining accurate listings is an on-going and continual process.
- Updated its compliance assistance effort. As collections have increased, the frequency of bins with non-compliant materials has grown. A new monitoring system was implemented increasing the frequency of contact to collection locations. This effort has the additional benefit of pushing collateral to locations and updating location information.

## **Program Expenses**

TRC is a national voluntary program that is also operating nine mandatory programs on behalf of its manufacturer members. As most promotional activities are run concurrently in multiple states, tracking and isolating expenses specifically to California is not possible. Below is a summary of TRC's national program expenses for 2011. A copy of TRC's 2010 IRS Form 990 is attached in the Appendix.

TRC Staff and Administration	\$ 255,617
Recycling Costs	\$ 299,877
Insurance	\$ 13,945
Statutory Incentive Payments	\$ 37,860
New Collection Containers	\$ 18,859
Travel	\$ 28,108
Legal	\$ 93,272
Direct Expenses for Marketing	
& Outreach	\$ 123,221
Total	\$ 870,760

#### Exhibit 8: 2011 Program Administrative Expenses

TRC expenses include:

- TRC Staff and Administration: Includes staff and consultants, general office expenses, telecommunications, and other administrative expenses. Includes staff labor costs to implement California program.
- Insurance: Pollution and liability insurance.
- Travel: All travel in 2011 includes travel to trade shows to promote program.
- Recycling Costs: All costs (including labor) associated with transporting, processing, and properly managing waste thermostats. Also includes cost associated with fulfilling new bin orders and data management.
- New Collection Containers: Direct cost for new containers ordered in 2011.
- Marketing/Outreach & Printing: Includes direct costs to develop and print program collateral; direct mail, national and state advertising, sponsorships, marketing consultants, some web and IT consulting, and other outreach activities. Marketing/Outreach does not include any TRC labor costs.

## **Comments/Recommendations/Modifications**

California's mandatory collection program will shortly be entering its third year of operation. Using 2008 as the base year, the cumulative increase in collections is  $167\%^2$ .

 $<sup>^{2}</sup>$  Comparison uses whole thermostats recovered, actual growth higher if the totals include switches removed from thermostats.

While these results are encouraging, TRC recognizes significant work remains. There are also a number of challenges. Some more significant challenges include:

• Wholesale distributor participation remains problematic. As an example, TRC staff visited approximately 20 wholesale distributor collection locations in the Los Angeles area in **November.** Not surprisingly, several were still not collecting (even if TRC had record of a bin order for that location). Surprisingly, many of the locations not collecting had also been visited by DTSC staff, and were still not collecting. TRC speculates that the issue with wholesaler compliance is not awareness of the law's requirements within the channel, but rather it simply may not be considered a priority by some.

However, in the months following, the perceived threat of enforcement has had an impact. The channel is aware that the Department is conducting inspections and risk of substantial fines for non-compliance is now making this program a priority. Both bin orders and requests for materials spiked in the last several months.

- Maintaining accurate information on collection locations. Staff turnover at distributors is high and location information quickly becomes dated. Additionally, locations rarely inform TRC if they move, close, or lose a bin. If anything occurs, locations simply order a new bin. Moreover, typically after the initial bin order the only contact with the collection location is the return of a full bin. The return address information on the pre-printed label from Federal Express is limited and does not allow us to update contact information such as name or phone number<sup>3</sup>.
- Contractor and/or technician compliance with the disposal ban remain below desired levels. However, we are certain the level of awareness of California law is high within the channel.
- Compliance with TRC storage and shipping policies. TRC's policies are intended to protect the health and safety of program participants in compliance with state and federal regulations. The return of items other than whole mercury thermostats is a continual issue and as collection rates increase, the amount of time and effort now devoted to compliance assistance is significant.


In response, TRC will among other things make the following modifications to its program in 2012:

- Expand and modify aspects of its marketing efforts to the trade channel in California. TRC will **mail over 32,000** postcards to California HVAC contractors in 2012. TRC is also expanding its advertising buy in *Indoor Comfort News* and will run a full-color 5x7 insert in 3 consecutive issues of the magazine. The buy will reach **17,000 California subscribers per issue.**
- **Test a consumer-facing web-based advertising** campaign in California. Noteworthy, the campaign's primary objective will not target consumers' recycling behavior; rather it will attempt to get consumers to affect their HVAC contractors' behavior.

<sup>&</sup>lt;sup>3</sup> Many locations do not even complete the return label. Additionally, locations may provide a main phone number or it may be a direct line to the staff person that ordered the bin(s).

- Develop a postcard reminder encouraging collection locations to ship TRC collection containers within a year of the accumulation date and contact the program with address changes. **TRC's goal is to "touch" collection locations more frequently** and this is one of several tactics that will be employed and/or tested in 2012.
- TRC's new database and changes to its participation forms and bin order processing will assist in the accuracy of collection location information forms moving forward. However, 10 years of legacy data remains a problem. **Cleaning TRC's database** will be one of several projects for the program's summer intern.
- TRC does not see value in conducting site visits to all, or even a substantial minority of locations. Efforts in other states have merely proven what is known; many are not actively collecting. Site visits have not yielded growth in location participation, as staff at the location generally does not have the authority to order bins. Rather, TRC will continue with its strategy of engaging decision makers at the corporate offices of wholesale distributors. Efforts are underway (dependent on the voluntary participation of the distributor) to engage certain distributors with a significant market presence in California on cooperative marketing efforts. Working with HARDI, TRC is also modifying the Thermostat Recycling Awards program to **incent the active promotion of the program** by collection locations.
- Develop additional collateral to **assist HVAC contractors** in promoting their support of the program and incent their participation.
- **Develop two short training videos.** One will be for use by HVAC training instructors to show prior to HVAC training classes. The other will be for wholesale distributors to train staff on the program and TRC's storage and shipping policies (e.g. compliance with universal waste regulations.)

Appendix A: Sample of Correspondence to HVAC Wholesale Distributor locations in California



Legislation passed in 2008 requires all HVAC wholesale distributors with facilities in California to act as a collection point for waste mercury-switch thermostats. Thermostat Recycling Corporation thanks you for participating in its program and acting as a collection site for waste mercury thermostats.

According to our records, your location has not returned a bin within the last 12 months. I want to remind you that California universal waste regulations require that wastes such as mercury thermostats be stored for no longer than 12 months from the start date of accumulations. If you have thermostats in the container, please ship it to us promptly. We have included an extra prepaid shipping label in case you misplaced the one provided with the container. If you have questions about the program, please contact us using the information provided below.


Additionally, TRC recently updated the promotional materials available to collection sites. TRC has both printed cling stickers and posters available at no cost. Templates of materials are available on TRC's website at thermostat-recycle.org. We have included a window cling as an example. Please consider using this collateral as it serves to promote the program while showcasing your business as an environmental steward.

Please feel free to contact me with any questions about the law or TRC's program. Call 888-266-0550 or email us at trc@thermostat-recycle.org

Regards,

Neisha Johnson

#### Appendix B: Sample of Correspondence to HVAC Wholesale Distributors in California



Legislation passed in 2008 requires all HVAC wholesale distributors with facilities in California to act as a collection point for waste mercury-switch thermostats. I want to remind you that California universal waste regulations require that wastes such as mercury thermostats be stored for no longer than 12 months from the start date of accumulations.

According to our records, your location received container(s) in order to comply with California law. However, to date, our records indicate we have never received any waste mercury thermostats from this location. It has come to our attention that the California Department of Toxic Substances Control (DTSC) has been conducting inspections of HVAC wholesalers and has begun enforcement of this regulation. If you have thermostats in the container, please ship it to us promptly.

If you no longer have a container or if you need another pre-paid shipping label, please contact Neisha Johnson immediately at 888-266-0550 or by email at trc@thermostat-recycle.org.

Regards,

Alle

Mark Tibbetts Executive Director

Appendix C: NDA Article

# ENVIRONMENTAL UPDATE

# SAFE HANDLING & DISPOSAL OF **MERCURY-CONTAINING THERMOSTATS**

Additional Regulations Affect Demolition Industry: Pre-Demolition Removal of Mercury-containing devices from Residential and Commercial Facilities

By MARK TIBBETTS **Executive Director** Thermostat Recycling Corporation Arlington, VA

ercury can be found in various devices in residential and commercial structures. If not managed properly at the end-of-life, these devices can break, releasing mercury into the environment. Prior to demolition, facilities should be inspected and these devices should be removed to ensure proper disposal.

Mercury releases can present a serious environmental and health problem. Inhaling mercury vapors - which are colorless and odorless - can cause irreversible damage to the brain and kidneys. Even very small amounts of mercury (less than a gram) may cause adverse health effects.

The central nervous system, eyes and



showing glass ampoule containing mercury

respiratory system can also be affected by mercury. Developing fetuses and children are the most sensitive to mercury exposure. Inhalation of mercury vapor is the most harmful means of exposure. Mercury can also enter the body through contact with the skin or by swallowing.

If released, mercury can pose a danger to people if not properly cleaned up and removed. It can easily spread by walking (tracking), sweeping or vacuuming, thereby presenting a potential health threat to others. Tracking throughout a building or into automobiles has spread mercury contamination to many other locations in many instances.

Health impacts will increase over time if the mercury is not properly removed. Mercury vapors are heavier than air and tend to remain near the floor or mercury source, but can get into the ventilation system and be spread throughout a house or business. Indoors, mercury vapors will accumulate in the air. Children five years of age and younger are considered to be particularly sensitive to the effects of mercury on the nervous

28 DEMOLITION July/August 2011

#### ENVIRONMENTAL UPDATE



**Mercury Seal Generator** 

system since their central nervous system is still developing. When pregnant women are exposed to mercury, the mercury can pass from the mother's body to the developing fetus; it can also be passed to a nursing infant through breast milk.

#### CLEANING UP MERCURY SPILLS

If released, clean-up costs are significant. It is not unusual for costs to range from \$5,000 up to \$300,000 for a single incident. Typical response to mercury releases in homes has consisted of relocating the residents and providing temporary housing, gathering visible mercury with a special vacuum, and heating and ventilating the house to drive off the harmful mercury vapors. In some instances, walls, carpeting and floors of houses have had to be removed because they were grossly contaminated. Personal possessions have also been discarded if they became contaminated and the mercury could not be removed. Contaminated materials are likely to be treated as hazardous waste and sent to a special landfill or a mercury retort facility. In a worst case scenario mercury is spread from the original release location into vehicles and other homes via shoes or clothing; spreading contamination and the scope of clean-up.

#### DEVICES THAT CONTAIN MERCURY

The three most common devices with significant amounts of mercury in them are mercury-switch thermostats, gas pressure regulators, and mercury pressure switches.

Facilities that were built prior to 1968 may have a mercury-containing gas pressure regulator adjacent to the gas meter. Most of these devices were manufactured and installed in the 1940s and 1950s. These devices contain approximately two teaspoons of mercury. Mercury spills have sometimes occurred during improper removal of these devices, causing a potentially significant health risk and resulting in costly cleanups.

Some older boiler heating systems have a mercury seal generator or mercury pressure switch(s). These devices may be found near the boiler or near a radiator on an upper floor. They can contain up to several fluid ounces of mercury. Mercury spills can occur as a result of improper removal of these devices. A spill can require a significant cleanup effort. In April 2011, EPA responded to a mercury spill at a home where an old 1920s boiler had been improperly removed, resulting in a spill of about four fluid ounces of mercury.

The most commonly found mercury-containing devices are mercury-switch thermostats. While it its more likely to find them in residential structures (single and multi-family), mercury-switch thermostats may also be

July/August 2011 DEMOLITION 29

#### ENVIRONMENTAL UPDATE

found in commercial and light-industrial facilities. Each thermostat contains up to 12 grams of elemental mercury and is one of the largest remaining reservoirs of mercury in residential buildings today.

#### LEGAL ISSUES GOVERNING MANAGEMENT

The management of mercurycontaining devices is regulated by both state and federal authorities.

The Superfund Law (Section 104 of the Comprehensive Environmental Response, Compensation, and Liability Act (CERCLA) of 1980 as amended, 42 U.S.C. Sec. 9604) provides the US Environmental Protection Agency (EPA) the legal authority to respond to mercury releases. The Superfund law also gives EPA the authority to identify the party



Mercury Gas Regulator (Courtesy of American Gas Association)

responsible for the release, order those who improperly handle mercury to take appropriate response, and/or compel them to pay for a cleanup.

CERCLA also requires that any release amount above the quantity of one pound – one pound of mercury is approximately two tablespoons – must be reported to the National Response Center.

The Emergency Planning and Community Right-to-Know Act requires that any release of mercury greater than one pound be reported to the local emergency planning committee, state emergency response commission, or local response personnel by the owner/operator.

Disposal of these devices may also be regulated by federal law.

Additionally, many states also regulate the disposal of mercury-containing products. Twelve states specifically ban the disposal of mercury-containing products in solid waste. Additionally, some states, most notably California and Illinois, require demolition contractors to remove and properly manage all mercury-containing thermostats prior to a building's demolition.


#### PROPER MANAGEMENT

Facilities need to be inspected, and if mercury is present, these devices need to be removed and disposed of properly prior to a building's demolition. In the instance of mercury-containing gas pressure regulators, the removal needs to be coordinated with the gas utility.

In the case of mercury-switch thermostats, they can be managed as a universal waste, reducing costs associated with transport and disposal. In fact, the manufacturers of mercury-switch thermostats established a national program in which assumes all costs associated with the transport and disposal of whole mercury-switch thermostats. For more information on the management of waste mercury thermostats visit www.thermostat-recycle.org.

30 DEMOLITION July/August 2011

#### Appendix D: PSA cover letter



July 29, 2011



Dear Public Service Director,

The Thermostat Recycling Corporation (TRC) is a not-for-profit organization that facilitates the collection and proper disposal of mercury-containing thermostats. Voluntarily founded by thermostat manufacturers, TRC's mission is to promote the safe collection and proper disposal of mercury-containing thermostats.

Mercury is a potent neurotoxin and by properly disposing mercury thermostats by recycling them is the best means of keeping it from the environment. Many people are replacing their old thermostats to save energy and it is important for them to know that many old thermostats contain mercury and should be recycled.

We would appreciate any support you can give us, within your community, by running this Radio PSA, giving your audience a chance to help protect California's environment.

Thank You for your time and consideration,

1 Alle

Mark Tibbetts Executive Director

#### Appendix E: Stakeholder Correspondence



Gary Schwenk SMACNA 7677 Oakport St., #1100 Oakland, CA 94621

#### SUBJECT: IMPORTANT INFORMATION ON CALIFORNIA'S MERCURY THERMOSTAT DISPOSAL ACT

Dear Mr. Schwenk:

This letter is to remind you of a legal obligation in California that affects your members. The Mercury Thermostat Act, which went into effect in 2008, requires HVAC contractors to recycle all mercury-switch thermostats they removed from service. The law prohibits them from leaving them at the customer's premise.

The good news is that this law is very easy to comply with. Manufacturers must provide a no-cost recycling program in the state of California and every HVAC wholesale distributor in California is required to collect waste mercury thermostats. All contractors need to do is have their technicians hang-on to the mercury thermostats they remove from service and make arrangements to drop-off the waste thermostats at any HVAC wholesale distributor free-of-charge.

Thirty manufacturers are supporting the non-profit Thermostat Recycling Corporation (TRC) which is implementing and promoting the collection program in California and other states.

We are interested in working with your organization to increase awareness about the legal obligations of the HVAC industry and TRC's program. Currently less than 50% of all waste mercury thermostats are being recycled in California and it is critical for the HVAC industry to increase the number being recycled. The better this program performs decreases the likelihood of more onerous regulations on the HVAC industry. One has to look no further than the current rule-making by the Department of Toxic Substances Control's (DTSC) to see the risk to the HVAC industry in California.

We attached information on the program and we encourage you to share it with your members. We plan to follow-up with you to discuss ideas on further promoting the program and increasing HVAC contractor's participation in this program.


For more information, please call 703-841-3243 or email Neisha.johnson@nema.org. Additional information is also available at TRC's website at www.thermostat-recycle.org.

Sincerely,

M Alle

Mark Tibbetts Executive Director

This is printed on ARecycled paper



SMACNA 7677 Oakport St., #1100 Oakland, CA 94621

SUBJECT: IMPORTANT INFORMATION ON CALIFORNIA'S MERCURY THERMOSTAT DISPOSAL ACT

Dear Mr. Schwenk:

This letter is to remind you of a legal obligation in California that affects your members. The Mercury Thermostat Act, which went into effect in 2008, requires HVAC contractors to recycle all mercury-switch thermostats they removed from service. The law prohibits them from leaving them at the customer's premise.

The good news is that this law is very easy to comply with. Manufacturers must provide a no-cost recycling program in the state of California and every HVAC wholesale distributor in California is required to collect waste mercury thermostats. All contractors need to do is have their technicians hang-on to the mercury thermostats they remove from service and make arrangements to drop-off the waste thermostats at any HVAC wholesale distributor free-of-charge.

Thirty manufacturers are supporting the non-profit Thermostat Recycling Corporation (TRC) which is implementing and promoting the collection program in California and other states.

We are interested in working with your organization to increase awareness about the legal obligations of the HVAC industry and TRC's program. Currently less than 50% of all waste mercury thermostats are being recycled in California and it is critical for the HVAC industry to increase the number being recycled. The better this program performs decreases the likelihood of more onerous regulations on the HVAC industry. One has to look no further than the current rule-making by the Department of Toxic Substances Control's (DTSC) to see the risk to the HVAC industry in California.

We attached information on the program and we encourage you to share it with your members. We plan to follow-up with you to discuss ideas on further promoting the program and increasing HVAC contractor's participation in this program.

For more information, please call 703-841-3243 or email Neisha.johnson@nema.org. Additional information is also available at TRC's website at www.thermostat-recycle.org.

Sincerely,

12 Apple

Mark Tibbetts Executive Director

This is printed on ARacycled paper

# Appendix F: 990

			Return of Organization Exempt Under section 501(c), 527, or 4947(a)(1) of the Internal Re benefit trust or private founds	evenue Cod ation)	e (except black lung	2010 Open to Public
_			The organization may have to use a copy of this return to a an war, or tay year beginning.		eporting requirements.	Inspection
-				dending	D Employer identifier	tion much ou
Under section 501(c),         Department of the Treasury         The organization may         A For the 2010 calendar year, or tax year beginning         B Check # septicable:         C Name of organization         THERMOSTAT RECYCLID Doing Business As TRC         Doing Business As TRC         Doing Business As TRC         Classes As TRC         Doing Business As TRC         Mumber and address of principal office SAME AS C ABOVE         I Trax-exempt status:	organization		D Employer identifica	tion number		
-	Address	THER	MOSTAT RECYCLING CORPORATION			
	Name				54-18	30284
	Initial	the second se	and street (or P.O. box if mail is not delivered to street address)	Room/suite	E Telephone number	
	Termin-			1752		41-3200
	Amended return	City or t	own, state or country, and ZIP + 4		G Gross receipts \$	672,104
	Applica-				H(a) Is this a group ret	
	pending	F Name a	nd address of principal officer:MARK TIBBETTS		for affiliates?	Yes X No
_	_				H(b) Are all affiliates inclu	ided? Yes No
				) or 🔄 527		st. (see instructions)
					H(c) Group exemption	
				L Year	of formation: 1996 M	State of legal domicile: DE
Pa				mouom	MID 0100 00	TTROUTON
ance	A	ND PRO	PER DISPOSAL OF MERCURY-CONTAININ	NG THEF	MOSTATS.	
E L			x < i>if the organization discontinued its operations or disp			ets.
NO.	3 NI	umber of vo	ting members of the governing body (Part VI, line 1a)		3	
8	4 Ni	umber of inc	lependent voting members of the governing body (Part VI, line 1b)			
185			of individuals employed in calendar year 2010 (Part V, line 2a)			(
ti vit	6 To	ital number	of volunteers (estimate if necessary)			
Aci	7 a To	tal unrelate	d business revenue from Part VIII, column (C), line 12			0.
	b Ne	et unrelated	business taxable income from Form 990-T, line 34			
	10	12.8	2		Prior Year 0.	Current Year 0.
90			and grants (Part VIII, line 1h)			
ve/	9 Pr	ogram servi	ce revenue (Part VIII, line 2g)	640,464.	671,686.	
Be l	10 In	vestment in	come (Part VIII, column (A), lines 3, 4, and 7d)		100.	418.
					641,411.	672,104
-					041,411.	0/2,104
	13 G	ants and si	miar amounts paid (Part IX, column (A), lines 1-3)		0.	0.
	14 Bt	sherins paid	to or for members (Part IX, coumn (A), inte 4)		126,347.	186,787
ses	10 St	saries, ourie	r compensation, employee benefits (Part IX, column (A), lines 5-10 underlights face (Part IX, column (A), line 11e)		0.	0.
e				0. =		
ă					503,128.	526,907.
÷.,			is. Add lines 13-17 (must equal Part IX, column (A), line 25)		629,475.	713,694.
					11,936.	-41,590.
古笑	10 10		openses castering to renting the	Be	ginning of Current Year	End of Year
E C	20 To	tal assets (	Part X, line 16)		189,345.	189,998.
26	100.000/000				282,586.	324,829.
퇸문	22 Ne	at assets or	fund balances. Subtract line 21 from line 20		-93,241.	-134,831.
	rt II	Signatur	e Block			
Und	r penaltie	es of perjury,	I declare that I have examined this return, including accompanying schedu	les and statem	ents, and to the best of my	knowledge and belief, it is
rue,	correct, a	and complete	. Declaration of preparer (other than officer) is based on all information of v	which preparer	has any knowledge. 🖌	1
			MIMAN		50	0/11
Sigr	. 1	Signatur	e of gricei		Date	
Hen			TIBBETTS, EXECUTIVE DIRECTOR			
_		Type or	print name and title			
				51	Sabe Cresk	] PTIN
		CHARLE		SN	1/// self-employed	
			DIXON HUGHES GOODMAN LLP		Firm's EIN	
Use	Only F	irm's address	1430 SPRING HILL ROAD, STE 300			
			MCLEAN, VA 22102-3018		Phone no. (7	03) 970-0400
May	the IRS	discuss thi	s return with the preparer shown above? (see instructions)			X Yes No
05120	11 02-22-1	1 LHA	or Paperwork Reduction Act Notice, see the separate instruct	tions.		Form 990 (2010)

- 01	t III Statement of Program Service Accomplishments			
	Check if Schedule O contains a response to any question in this F	Part III		
1	Briefly describe the organization's mission: NONE			
				_
2	Did the organization undertake any significant program services during t			(V)
	the prior Form 990 or 990-EZ? If "Yes," describe these new services on Schedule O.			LAJ
3	Did the organization cease conducting, or make significant changes in h	iow it conducts, any program :	services?Yes	X
1	If "Yes," describe these changes on Schedule O.			
•	Describe the exempt purpose achievements for each of the organization Section 501(c)(3) and 501(c)(4) organizations and section 4947(a)(1) trus			
	allocations to others, the total expenses, and revenue, if any, for each p			
4a	(Code: )(Expenses \$ 620,299. including TRC FACILITATES THE PROPER MANAGEMEN PROVIDING RECYCLING CONTAINERS FOR T	T OF WASTE MERC		BY
	WASTE MERCURY THERMOSTATS TO ELIGIBL			
	STATES, EXCEPT ALASKA AND HAWAII. TH	RC ALSO CONDUCTS	S AN EDUCATIONAL	
	CAMPAIGN PROMOTING THE PROPER MANAGE			TS.
	DURING 2010, TRC HAS COLLECTED OVER THERMOSTATS. THIS TRANSLATES TO ALMO			VET
	OUT OF THE WASTE STREAM.	DI I,900 FOUNDS	OF PERCORI REMO	A ET
łb	(Code: ) (Expenses \$ including	grants of \$	) (Revenue \$	_
но	(code,) (expenses \$ including	f grants or a	) (nevence a	
				-
				_
				_
				_
				100
	-			
lc	(Code:) (Expenses \$ including	g grants of \$	) (Revenue \$	_
				_
				_
				-
	Other program services. (Describe in Schedule O.)			_
4d	and high much there is a posterior of			
	(Expenses \$ including grants of \$ Total program service expenses ► 620,299.	) (Revenue \$	)	

#### Form 990 (2010) THERMOSTAT RECYCLING CORPORATION 54-Part IV Checklist of Required Schedules

54-1830284 Page 3

			Yes	No
1	Is the organization described in section 501(c)(3) or 4947(a)(1) (other than a private foundation)? If "Yes," complete Schedule A	1	100	x
2	Is the organization required to complete Schedule B, Schedule of Contributors?	2		X
3	Did the organization engage in direct or indirect political campaign activities on behalf of or in opposition to candidates for public office? If "Yes," complete Schedule C, Part I	3		x
4	Section 501(c)(3) organizations. Did the organization engage in lobbying activities, or have a section 501(h) election in effect during the tax year? If "Yes," complete Schedule C, Part II	4		
5	Is the organization a section 501(c)(4), 501(c)(5), or 501(c)(6) organization that receives membership dues, assessments, or similar amounts as defined in Revenue Procedure 98-19? If "Yes," complete Schedule C, Part III	5	x	
6	Did the organization maintain any donor advised funds or any similar funds or accounts where donors have the right to	5	•	-
-	provide advice on the distribution or investment of amounts in such funds or accounts? If "Yes," complete Schedule D, Part I	6		X
7	Did the organization receive or hold a conservation easement, including easements to preserve open space, the environment, historic land areas, or historic structures? If "Yes," complete Schedule D, Part II	7		x
8	Did the organization maintain collections of works of art, historical treasures, or other similar assets? If "Yes," complete Schedule D, Part III	8		x
9	Did the organization report an amount in Part X, line 21; serve as a custodian for amounts not listed in Part X; or provide credit counseling, debt management, credit repair, or debt negotiation services? If "Yes," complete Schedule D, Part IV	9		x
10	Did the organization, directly or through a related organization, hold assets in term, permanent, or quasi-endowments? If "Yes," complete Schedule D, Part V	10		x
11	If the organization's answer to any of the following questions is "Yes," then complete Schedule D, Parts VI, VII, VIII, IX, or X as applicable.		1	
a	Did the organization report an amount for land, buildings, and equipment in Part X, line 10? If "Yes," complete Schedule D, Part VI	11a		x
b	Did the organization report an amount for investments - other securities in Part X, line 12 that is 5% or more of its total assets reported in Part X, line 16? // *Yes, * complete Schedule D, Part V//	116		x
c	Did the organization report an amount for investments - program related in Part X, line 13 that is 5% or more of its total assets reported in Part X, line 16? If "Yes," complete Schedule D, Part VIII	110		x
d	Did the organization report an amount for other assets in Part X, line 15 that is 5% or more of its total assets reported in Part X, line 16? If "Yes," complete Schedule D, Part IX	110		x
e	Did the organization report an amount for other liabilities in Part X, line 25? If "Yes," complete Schedule D, Part X	11e		X
f	Did the organization's separate or consolidated financial statements for the tax year include a footnote that addresses			x
12a	the organization's liability for uncertain tax positions under FIN 48 (ASC 740)? // "Yes," complete Schedule D, Part X Did the organization obtain separate, independent audited financial statements for the tax year? // "Yes," complete Schedule D, Parts XI, XII, and XIII	11f		x
b	Was the organization included in consolidated, independent audited financial statements for the tax year? If "Yes," and if the organization answered "No" to line 12a, then completing Schedule D, Parts XI, XII, and XIII is optional			x
13	Is the organization a school described in section 170(b)(1)(A)(ii)? If "Yes," complete Schedule E	12b 13	-	X
	Did the organization maintain an office, employees, or agents outside of the United States?	13 14a		X
	Did the organization maintain an once, employees, or agains cousine of the Online States ? Did the organization have aggregate revenues or expenses of more than \$10,000 from grantmaking, fundraising, business, and program service activities outside the United States? If "Yes," complete Schedule F, Parts I and IV			x
15	Did the organization report on Part IX, column (A), line 3, more than \$5,000 of grants or assistance to any organization or entity located outside the United States? // "Yes," complete Schedule F, Parts // and IV	14b		X
16	Did the organization report on Part IX, column (A), line 3, more than \$5,000 of aggregate grants or assistance to individuals	15		x
17	located outside the United States? If "Yes," complete Schedule F, Parts III and IV Did the organization report a total of more than \$15,000 of expenses for professional fundraising services on Part IX,	16		0.00
18		17		X
19	1c and 8a? // "Yes," complete Schedule G, Part // Did the organization report more than \$15,000 of gross income from gaming activities on Part VIII, line 9a? // "Yes,"	18		X
	complete Schedule G, Part III	19		X
	Did the organization operate one or more hospitals? If "Yes," complete Schedule H If "Yes" to line 20a, did the organization attach its audited financial statements to this return? Note. Some Form 990 filers that	20a	_	X
	operate one or more hospitals must attach audited financial statements (see instructions)	20b		

032003

3

380519 769045 069743.001 2010.03050 THERMOSTAT RECYCLING CORPOR 06974301

	t IV Checklist of Required Schedules (continued)	-		age 4
			Yes	No
21	Did the organization report more than \$5,000 of grants and other assistance to governments and organizations in the United States on Part IX, column (A), line 1? If "Yes," complete Schedule I, Parts I and II	21		x
22	Did the organization report more than \$5,000 of grants and other assistance to individuals in the United States on Part IX,	22		x
23	Did the organization answer "Yes" to Part VII, Section A, line 3, 4, or 5 about compensation of the organization's current and former officers, directors, trustees, key employees, and highest compensated employees? If "Yes," complete			x
24-	Schedule J Did the organization have a tax-exempt bond issue with an outstanding principal amount of more than \$100,000 as of the	23	-	•
	last day of the year, that was issued after December 31, 2002? If "Yes," answer lines 24b through 24d and complete Schedule K. If "No", go to line 25	24a		x
b	Did the organization invest any proceeds of tax-exempt bonds beyond a temporary period exception?	24b		1
	Did the organization maintain an escrow account other than a refunding escrow at any time during the year to defease any tax-exempt bonds?	240		
d	Did the organization act as an "on behalf of" issuer for bonds outstanding at any time during the year?	24d		
	Section 501(c)(3) and 501(c)(4) organizations. Did the organization engage in an excess benefit transaction with a disqualified person during the year? If "Yes," complete Schedule L, Part I	258		
b	Is the organization aware that it engaged in an excess benefit transaction with a disqualified person in a prior year, and	2.04		
	that the transaction has not been reported on any of the organization's prior Forms 990 or 990-EZ? // "Yes," complete Schedule L, Part I	25b		
26	Was a loan to or by a current or former officer, director, trustee, key employee, highly compensated employee, or disqualified person outstanding as of the end of the organization's tax year? If "Yes," complete Schedule L, Part II	26		x
27	Did the organization provide a grant or other assistance to an officer, director, trustee, key employee, substantial contributor, or a grant selection committee member, or to a person related to such an individual? If "Yes," complete			x
28	Schedule L, Part III	27		•
1220	Was the organization a party to a business transaction with one of the following parties (see Schedule L, Part IV instructions for applicable filing thresholds, conditions, and exceptions):	and the second		
a	A current or former officer, director, trustee, or key employee? If "Yes," complete Schedule L, Part IV	28a		X
	A family member of a current or former officer, director, trustee, or key employee? If "Yes," complete Schedule L, Part IV An entity of which a current or former officer, director, trustee, or key employee (or a family member thereof) was an officer,	28b		X
	director, trustee, or direct or indirect owner? If "Yes," complete Schedule L, Part IV	28c		X
29	Did the organization receive more than \$25,000 in non-cash contributions? If "Yes," complete Schedule M	29	- 8	х
30	Did the organization receive contributions of art, historical treasures, or other similar assets, or qualified conservation contributions? // "Yes," complete Schedule M	30		x
31	Did the organization liquidate, terminate, or dissolve and cease operations? If "Yes," complete Schedule N, Part I	31		x
32	Did the organization sell, exchange, dispose of, or transfer more than 25% of its net assets?// "Yes," complete Schedule N, Part II	32		x
33	Did the organization own 100% of an entity disregarded as separate from the organization under Regulations sections 301.7701-2 and 301.7701-3? // 'Yes,' complete Schedule R, Part I	33		x
34	Was the organization related to any tax-exempt or taxable entity? If "Yes," complete Schedule R, Parts II, III, IV, and V, line 1	34		x
35	Is any related organization a controlled entity within the meaning of section 512(b)(13)?	35	-	X
	Did the organization receive any payment from or engage in any transaction with a controlled entity within the meaning of section 512(b)(13)? If "Yes," complete Schedule R, Part V, line 2	30		
36	Section 501(c)(3) organizations. Did the organization make any transfers to an exempt non-charitable related organization? If "Yes," complete Schedule R, Part V, line 2	36		
37	Did the organization conduct more than 5% of its activities through an entity that is not a related organization	30	-	-
	and that is treated as a partnership for federal income tax purposes? If "Yes," complete Schedule R, Part VI	37		X
38	Did the organization complete Schedule O and provide explanations in Schedule O for Part VI, lines 11 and 19?			

Form 990 (2010)

032004 12-21-10

4 380519 769045 069743.001 2010.03050 THERMOSTAT RECYCLING CORPOR 06974301

-	990 (2010) THERMOSTAT RECYCLING CORPORATION 54-18	30284	L P	age (
Par				
	Check if Schedule O contains a response to any question in this Part V			
		- 155	Yes	No
1a	Enter the number reported in Box 3 of Form 1096. Enter -0- if not applicable1a	5	120.06	1993
ь	Enter the number of Forms W-2G included in line 1a. Enter -0- if not applicable 1b	0	國際	14
	Did the organization comply with backup withholding rules for reportable payments to vendors and reportable gaming	1023	1 TO	8.4
	(gambling) winnings to prize winners?	1c	X	
2a	Enter the number of employees reported on Form W-3, Transmittal of Wage and Tax Statements,		61.10	88.C)
	filed for the calendar year ending with or within the year covered by this return 2a	0	44	
b	If at least one is reported on line 2a, did the organization file all required federal employment tax returns?	2b		
	Note. If the sum of lines 1a and 2a is greater than 250, you may be required to e-file. (see instructions)	通行的	200	62
	Did the organization have unrelated business gross income of \$1,000 or more during the year?	3a		X
	If "Yes," has it filed a Form 990-T for this year? If "No," provide an explanation in Schedule O	3b		
	At any time during the calendar year, did the organization have an interest in, or a signature or other authority over, a			L.,
	financial account in a foreign country (such as a bank account, securities account, or other financial account)?	. 4a	·	X
	If "Yes," enter the name of the foreign country:		22-	26
	See instructions for filing requirements for Form TD F 90-22.1, Report of Foreign Bank and Financial Accounts.	12/17	all in	30
5a	Was the organization a party to a prohibited tax shelter transaction at any time during the tax year?	. 5a		X
ь	Did any taxable party notify the organization that it was or is a party to a prohibited tax shelter transaction?	. 5b		X
C	If "Yes," to line 5a or 5b, did the organization file Form 8886-T?	. 5c		
	Does the organization have annual gross receipts that are normally greater than \$100,000, and did the organization solicit			
38	any contributions that were not tax deductible?	6a		X
	If "Yes," did the organization include with every solicitation an express statement that such contributions or gifts	1		
. 18	were not tax deductible?	6b		_
	Organizations that may receive deductible contributions under section 170(c).	120		1993
	Did the organization receive a payment in excess of \$75 made partly as a contribution and partly for goods and services provided to the payo			
b	If "Yes," did the organization notify the donor of the value of the goods or services provided?	7b		
	Did the organization sell, exchange, or otherwise dispose of tangible personal property for which it was required			
	to file Form 8282?	7c		
d	If "Yes," indicate the number of Forms 8282 filed during the year7d	1991	125	22
e	Did the organization receive any funds, directly or indirectly, to pay premiums on a personal benefit contract?	7e	-	
1	Did the organization, during the year, pay premiums, directly or indirectly, on a personal benefit contract?	71		
	If the organization received a contribution of qualified intellectual property, did the organization file Form 8899 as required?			
	If the organization received a contribution of cars, boats, airplanes, or other vehicles, did the organization file a Form 1098-0	? 7h		_
	Sponsoring organizations maintaining donor advised funds and section 509(a)(3) supporting organizations. Did the supporting	1950年1	0.691	84
	organization, or a donor advised fund maintained by a sponsoring organization, have excess business holdings at any time during the year?	8		_
	Sponsoring organizations maintaining donor advised funds.	1000	1.500	물건
a	Did the organization make any taxable distributions under section 4966?	9a		
	Did the organization make a distribution to a donor, donor advisor, or related person?	. 9b		_
	Section 501(c)(7) organizations. Enter:	7.25	- 安安市	
a	Initiation fees and capital contributions included on Part VIII, line 12		125	
	Gross receipts, included on Form 990, Part VIII, line 12, for public use of club facilities 10b	196		
	Section 501(c)(12) organizations, Enter:	122 - L	1200	
	Gross income from members or shareholders 11a	and a second		
	Gross income from other sources (Do not net amounts due or paid to other sources against		22.201	
	amounts due or received from them.)	223	Ass	1.6
	Section 4947(a)(1) non-exempt charitable trusts. Is the organization filing Form 990 in lieu of Form 1041?	12a		
	f "Yes," enter the amount of tax-exempt interest received or accrued during the year	(588)	1252	
	Section 501(c)(29) qualified nonprofit health insurance issuers.	- Contract	200	1
a	s the organization licensed to issue qualified health plans in more than one state?	13a		
	Note. See the instructions for additional information the organization must report on Schedule O.		0.01	
bl	Enter the amount of reserves the organization is required to maintain by the states in which the	Take 1.5	No.	
	prganization is licensed to issue qualified health plans 13b	E STATE	The second	
CI	Enter the amount of reserves on hand 13c	2005	1 ST	1
14a	Did the organization receive any payments for Indoor tanning services during the tax year?	14a		х
bl	f "Yes," has it filed a Form 720 to report these payments? If "No," provide an explanation in Schedule O	14b		

Form 990 (2010)

	to line 8a, 8b, or 10b below, describe the circumstances, processes, or changes in Schedule O. See instructions.			
	Check if Schedule O contains a response to any question in this Part VI			
ec	tion A. Governing Body and Management	_		
8		<u> </u>	Yes	L
1a	Enter the number of voting members of the governing body at the end of the tax year1a	4	蒙居	ł
	Enter the number of voting members included in line 1a, above, who are independent 1b	4	2016	l
2	Did any officer, director, trustee, or key employee have a family relationship or a business relationship with any other	Same	Chine of	Ŧ
2	officer, director, trustee, or key employee?	2	L	ł
3	Did the organization delegate control over management duties customarily performed by or under the direct supervision			1
	of officers, directors or trustees, or key employees to a management company or other person?	3	-	ł
4	Did the organization make any significant changes to its governing documents since the prior Form 990 was filed?	4		ł
5	Did the organization become aware during the year of a significant diversion of the organization's assets?	5	v	ł
6	Does the organization have members or stockholders?	6	X	ł
/a	Does the organization have members, stockholders, or other persons who may elect one or more members of the	1223		l
	governing body?	7a	X	ł
	Are any decisions of the governing body subject to approval by members, stockholders, or other persons?	7b		ł
8	Did the organization contemporaneously document the meetings held or written actions undertaken during the year	3.39	144	ł
	by the following:	0,336	v	ł
a	The governing body?	8a	X	ł
	Each committee with authority to act on behalf of the governing body?	8b	X	ł
9	Is there any officer, director, trustee, or key employee listed in Part VII, Section A, who cannot be reached at the	1		1
	organization's mailing address? If 'Yes,' provide the names and addresses in Schedule O	9	_	ļ
ec	tion B. Policies (This Section B requests information about policies not required by the Internal Revenue Code.)			т
2.0	Does the organization have local chapters, branches, or affiliates?	10a	Yes	ł
	If "Yes," does the organization have written policies and procedures governing the activities of such chapters, affiliates,	10a	-	ł
D	and branches to ensure their operations are consistent with those of the organization?	100		I
2			X	ł
	Has the organization provided a copy of this Form 990 to all members of its governing body before filing the form?	11a	•	ł
	Describe in Schedule O the process, if any, used by the organization to review this Form 990,	00/00/2	x	ł
	Does the organization have a written conflict of interest policy? If "No," go to line 13	12a	•	ł
	Are officers, directors or trustees, and key employees required to disclose annually interests that could give rise to conflicts?	12b		
C	Does the organization regularly and consistently monitor and enforce compliance with the policy? If "Yes," describe in Schedule O how this is done	12c		
3	Does the organization have a written whistleblower policy?	13	X	Ī
4	Does the organization have a written document retention and destruction policy?	14	X	I
5	Did the process for determining compensation of the following persons include a review and approval by independent	1057	the second	Ī
	persons, comparability data, and contemporaneous substantiation of the deliberation and decision?	200	20	ł
	The organization's CEO, Executive Director, or top management official		X	
b	Other officers or key employees of the organization	15b	х	I
	If "Yes" to line 15a or 15b, describe the process in Schedule O, (See instructions.)	13.00	Silve	Γ
6a	Did the organization invest in, contribute assets to, or participate in a joint venture or similar arrangement with a		101	l
	taxable entity during the year?	16a		
b	If "Yes," has the organization adopted a written policy or procedure requiring the organization to evaluate its participation	12	(0)ES	T
	in joint venture arrangements under applicable federal tax law, and taken steps to safeguard the organization's	100		ŀ
-	exempt status with respect to such arrangements?	16b		l
ec	tion C. Disclosure	000000-000		
7	List the states with which a copy of this Form 990 is required to be filed CA, MT			
B	Section 6104 requires an organization to make its Forms 1023 (or 1024 if applicable), 990, and 990-T (501(c)(3)s only) available	e for		
	public inspection. Indicate how you make these available. Check all that apply.			
	Own website Another's website X Upon request			
9	Describe in Schedule O whether (and if so, how), the organization makes its governing documents, conflict of interest policy,	and fina	ncial	
	statements available to the public.			
D	State the name, physical address, and telephone number of the person who possesses the books and records of the organiz MARK TIBBETTS - 703-841-3200	ation: 🕨	-	
	1300 NORTH 17TH STREET, NO. 1752, ARLINGTON, VA 22209			
-		Farm	990	10

Part VII Compensation of Office Employees, and Indepe		Tru	ste	es,	Ke	y E	mp	loyees, Highest C	54-1830 ompensated	284 Page
Check if Schedule O contains					ie D	art 1				1200
Section A. Officers, Directors, Trustees								ad Family and		
ta Complete this table for all persons required to	to be listed. Report our	sna	riigi	nest	the	mpe	nsat	ed Employees	the encoderation's trailing	
List all of the organization's current of Enter-0- in columns (D), (E), and (F) if no co List all of the organization's current i List the organization's five current highes compensation (Box 5 of Form W-2 and/or Box 7 List all of the organization's former of reportable compensation from the organiza List all of the organization's former of more than \$10,000 of reportable compensa- List persons in the following order: individuant and former such persons. Check this box if neither the organization (A)	Impensation was pa key employees, if an t compensated employ of Form 1099-MISC) of ficers, key employe ation and any related <b>lirectors or trustee</b> : ation from the organ al trustees or directo	id. rees ( of mo ees, a d org s that izati ors; i	ee ir othe ore th and paniz at rea in a insti	nstru r tha ian \$ high satio ceive nd a tutic atior	ictio n an iest ns. ed, i any anal	ons fo offic ,000 com in the relat trus	or de er, di from ipens e cap ed or tees;	finition of "key employe rector, trustee, or key emp the organization and any r sated employees who re bacity as a former direc rganizations. officers; key employee	ee." loyee) who received repo elated organizations, aceived more than \$10 tor or trustee of the or s; highest compensat	ntable 00,000 of ganization,
Name and Title	Average			Pos	itio	n		Reportable	Reportable	Estimated
	hours per	(c	heci	k all	that	t app	y)	compensation	compensation	amount of
	week (describe hours for related organizations in Schedule O)		lasStutional trustee	Officer	Key employee	Highest compensative whyteyes	Farmer	from the organization (W-2/1099-MISC)	from related organizations (W-2/1099-MISC)	other compensation from the organization and related organizations
DAN O'DONNELL										
CHAIR	2.50	Х		X				0.	0.	0.
JOHN SARTAIN	1000			2				1728	10.24	80.0
VICE CHAIR/TREASURER	2.50	X		X				0.	0.	0.
ANDREW GRAHAM					1			20		
SECRETARY	2.50	X		х				0.	0.	0.
ROBERT JOHNSON	0.50									
DIRECTOR	2.50	X						0.	0.	0.
MARK TIBBETTS EXECUTIVE DIRECTOR	25.00								723	100000000000000000000000000000000000000
BABCUTTVE DIRECTOR	35.00			X				110,109.	0.	30,779.

THERMOSTAT RECYCLING CORPORATION 54-1830284 Page 7 Form 990 (2010)

7

Form 990 (2010)

032007 12-21-10

-----

	990 (2010) THERMOST	AT RECY	CL	IN	G (	CO	RPO	OR	ATION	54-18	3302	84 1	Page 8
Par	t VII Section A. Officers, Directors, Tr (A)	ustees, Key E (B)	mpl	oyee		C)	High	est		Contract of the second s		(F)	
	(A) Name and title	Average hours per week	(0		Pos	ition	n t app	ily)	(D) Reportable compensation	Reportable compensation	ensation related		ted t of
		(describe hours for related organizations in Schedule O)	individual inster or descior	instructional traction	Officer	Key em ployee	Highest companiated employee	Farmer	from the organization (W-2/1099-MISC)	from related organizations (W-2/1099-MIS		othe compens from t organiza and rela organiza	ation he ation ated
											_		
9													
-													
1b c	Sub-total Total from continuation sheets to Part V	IL Section A							110,109.		0.	30,7	779.
d	Total (add lines 1b and 1c) Total number of individuals (including but r							no r	110,109. eceived more than \$100	,000 in reportable	0.	30,7	779.
5	compensation from the organization			_							_	Yes	1 No
3	Did the organization list any former officer, line 1a? If "Yes," complete Schedule J for s			522.5	2.994	2002			highest compensated en	the the second		3	x
	For any individual listed on line 1a, is the se and related organizations greater than \$15	um of reportab	le co	omp	ense	ation	and	i oti	her compensation from t	he organization	100	4	x
	Did any person listed on line 1a receive or rendered to the organization? If "Yes," corr	accrue comper	isat	ion f	rom	any	unn					5	x
	ion B. Independent Contractors Complete this table for your five highest co							rc f	hat received more than	\$100.000 of com	honest		-
	the organization. (A)					0110	dott	1	(B)	100,000 01 0011	/u= 1361	(C)	
HON	Name and business EYWELL INTERNATIONAL,		0110	31.A	S	_			Description of s		Co	mpensatio	on
	VE, GOLDEN VALLEY, MN								RECYCLING SE			240,9	974.
					_			+			_		
											_		_
	Total number of independent contractors () \$100,000 in compensation from the organiz		ot lir	nited	d to	thos 1		ted	above) who received m	ore than		1.365	
332008	12-21-10	(1711)					8				Fe	orm <b>990</b> (	(2010)

			1年		(A) Total revenue	(B) Related or exempt function revenue	(C) Unrelated business revenue	(D) Revenue excluded fro tax under sections 512 513, or 514
22	1 a	Federated campaigns	1a			WAR STREET	Carter Mars	61-1-30
5		Membership dues				10 10 10 A		- All Street
ŝ	c	Fundraising events	10			2018-18 ST		
h	d	Related organizations	1d		学 自己能在			
Ē		e Government grants (contributions) 1e f All other contributions, gifts, grants, and similar amounts not included above 1f			N. State 740	ACCESSION SHORE		
5	t					and the second second		
ŧ					Sale Provide			
and other similar amounts		Noncash contributions included in lines 1a-1t.      D     Total Add lines 1a-11			NUMER AND DES			
+	h Total. Add lines 1a-1f				Sector Sector 12		The second s	
	2 a MEMBERSHIP DUES 900099				655,186.	655,186.		SEL2110000
		SITE PARTICIPAT		900099	16,500.	16,500.		
ž	c							
Revenue	d							
"	e	e						
	1	All other program service reve	nue	1				
+	_	Total. Add lines 2a-2f			671,686.	10. M.		1910 - NIG
	3 Investment income (including dividends, interest, and							1.1
		other similar amounts)			418.			41
L	4	Income from investment of tax						
	5	Royalties	(i) Real		She Lord Lord Lord			
	6.0	Gross Rents	() Heal	(ii) Personal	201 - C			
		Less: rental expenses						1000
		Rental income or (loss)						
		Net rental income or (loss)		Þ		AND DESCRIPTION OF ADDRESS OF ADD	11-01-040-01-02	
		Gross amount from sales of	(i) Securities	(ii) Other	0523535500	S. HALLER	West West Trees	at the
		assets other than inventory			A STREET			
	b	Less: cost or other basis				Search Based		
		and sales expenses			「金田」を名も	Metallin Internation		
		Gain or (loss)	1			A MARKAGE		State (Destri
		Net gain or (loss)	×					
	8 a	a Gross income from fundraising events (not including \$ of			1 30 L 2019		時 過期 2013	
					Care Distants			
	contributions reported on line 1c). See Part IV, line 18 a				3			AND STATE
	b	Part IV, line 18 a b			21.			
		Net income or (loss) from fundraising events			esti-Streament vo		econ a statute avec	
	9 a	a Gross income from garning activities. See			130.00 March 186	Constraint States		
E	Part IV, line 19 a				Juli -			
	b	Less: direct expenses	b					
		Net income or (loss) from gam						aless in the second second
	10 a	a Gross sales of inventory, less returns				States and the states of		Designation of
	and allowances a b Less: cost of goods sold b							
							AT STREET	
H	c	Net income or (loss) from sales Miscellaneous Revenue				The second second		Partie and
	11.0		<b>a</b>	Business Code	- 1- 1	- No. 2 A Charge	11	
	b							-
	c							
		All other revenue						
	e	Total. Add lines 11a-11d					Sector and	Q. 1652-110
		Total revenue. See instructions.			672,104.	671,686.	0.	41

		i) and 501(c)(4) organiza			32	
	All other organizations must comp	THE PERSON CONTRACTOR OF A DESCRIPTION OF A				
	not include amounts reported on lines 6b, 8b, 9b, and 10b of Part VIII.	(A) Total expenses	(B) Program service expenses	(C) Management and general expenses	(D) Fundraising expenses	
1	Grants and other assistance to governments and	1			Hard Sector 1	
	organizations in the U.S. See Part IV, line 21			144 - 14 - 14 - 14 - 14 - 14 - 14 - 14	and the state of the	
2	Grants and other assistance to individuals in			The state of the	all shares	
	the U.S. See Part IV, line 22			· · · · · · · · · · · · · · · · · · ·		
3	Grants and other assistance to governments,					
	organizations, and individuals outside the U.S.					
	See Part IV, lines 15 and 16					
4	Benefits paid to or for members			Contraction States	and the second second	
5	Compensation of current officers, directors,	10000				
	trustees, and key employees	140,888.				
6	Compensation not included above, to disqualified					
	persons (as defined under section 4958(f)(1)) and					
	persons described in section 4958(c)(3)(B)					
7	Other salaries and wages	45,899.				
8	Pension plan contributions (include section 401(k)					
	and section 403(b) employer contributions)					
9	Other employee benefits					
10	Payroll taxes					
11	Fees for services (non-employees):					
a				· · · · · · · · · · · · · · · · · · ·		
b	Legal	7,349.				
C	Accounting	9,845.				
d	2 0					
e	Professional fundraising services. See Part IV, line 17		Contraction No. 2010			
f	Investment management fees					
g	Other	4,981.				
12	Advertising and promotion	36,034.				
13	Office expenses	40,164.				
14	Information technology	19,107.				
15	Royalties					
16	Occupancy					
17	Travel	28,809.				
18	Payments of travel or entertainment expenses					
	for any federal, state, or local public officials					
19	Conferences, conventions, and meetings					
20	Interest					
21	Payments to affiliates					
22	Depreciation, depletion, and amortization	18 884				
23	Insurance	17,771.				
24	Other expenses, Itemize expenses not covered above. (List miscellaneous expenses in line 24f. If line 24f amount exceeds 10% of line 25, column (A) amount, list line 24f expenses on Schedule ().)					
а	HONEYWELL REIMBURSEMENT	300,096.				
b	INCENTIVE PAYMENTS	40,380.				
c	BINS EXPENSE	18,219.				
d	SPONSORSHIP AND MEMBERS	4,152.				
e						
1	All other expenses					
5	Total functional expenses. Add lines 1 through 24f	713,694.				
6	Joint costs. Check here  If following SOP					
10	98-2 (ASC 958-720). Complete this line only if the organization reported in column (B) joint costs from a combined educational campaign and fundraising solicitation.					

# Form 990 (2010) THERMOSTAT RECYCLING CORPORATION Part X Balance Sheet

54-1830284 Page 11

			(A) Beginning of year		(B) End of year
1	Cash - non-interest-bearing		88,347.	1	66,595
2	Savings and temporary cash investments		100,673.	2	100,905
3	Pledges and grants receivable, net			3	
4	Accounts receivable, net	325.	4	16,000	
5	Receivables from current and former officers, d	and a state of the state of	1.46.0	a share manage	
1256	employees, and highest compensated employe	es. Complete Part II		2835 M	
	of Schedule L			5	
6	Receivables from other disqualified persons (as	The Start Start	- N 9	Contraction and starting	
	4958(f)(1)), persons described in section 4958(d		01212		
	employers and sponsoring organizations of sec		1011		
	employees' beneficiary organizations (see instri		6		
7	Notes and loans receivable, net			7	
8	Inventories for sale or use		8		
9	Prepaid expenses and deferred charges			9	6,498
10a	Land, buildings, and equipment: cost or other	1 1	in the second	1.0	A CONTRACTOR
	basis. Complete Part VI of Schedule D	10a		1151	
b	Less: accumulated depreciation			10c	
11	Investments - publicly traded securities	in an		11	
12	Investments - other securities. See Part IV, line		12		
13	Investments - program-related. See Part IV, line		13		
14	Intangible assets		14		
15	Other assets. See Part IV, line 11		15		
16	Total assets. Add lines 1 through 15 (must equ	189,345.		189,998	
17	Accounts psyable and accrued expenses	282,586.	17	324,829	
18	Grants payable		18		
19	Deferred revenue		19		
20	Tax-exempt bond liabilities		20		
21	Escrow or custodial account liability. Complete		21		
22	Payables to current and former officers, directo		See	Same and the second	
0.000	highest compensated employees, and disqualif				
	of Schedule L		22		
23	Secured mortgages and notes payable to unrel		23	100000000000000000000000000000000000000	
24	Unsecured notes and loans payable to unrelate		24		
25	Other liabilities. Complete Part X of Schedule D		25		
26	Total liabilities. Add lines 17 through 25	282,586.	26	324,829	
	Organizations that follow SFAS 117, check h	Real Strategy and State	and a	A State of the State of the	
	lines 27 through 29, and lines 33 and 34.		2007年、別語語の語	Real D	NERS WIGHT
27	Unrestricted net assets		-93,241.	27	-134,831.
28	Temporarily restricted net assets		28		
29	Permanently restricted net assets			29	
	Organizations that do not follow SFAS 117, check here 🕨 🛄 and		San State State	20.1	
1	complete lines 30 through 34.				
30	Capital stock or trust principal, or current funds		30		
31	Paid-in or capital surplus, or land, building, or ex		31		
32	Retained earnings, endowment, accumulated in			32	
33	Total net assets or fund balances		-93,241.	33	-134,831.
34			189,345.	34	189,998.

Form 990 (2010)

032011 12-21-10

380519 769045 069743.001

11 2010.03050 THERMOSTAT RECYCLING CORPOR 06974301

	t XI Reconciliation of Net Assets				1
	Check if Schedule O contains a response to any question in this Part XI			*****	
1	Total revenue (must equal Part VIII, column (A), line 12)	1	67	2,1	04
2	Total expenses (must equal Part IX, column (A), line 25)	2	71	713,69	
3	Revenue less expenses. Subtract line 2 from line 1	3	-4	1,5	90
4	Net assets or fund balances at beginning of year (must equal Part X, line 33, column (A))		-93,3		41
5	Other changes in net assets or fund balances (explain in Schedule O) 5				
6	Net assets or fund balances at end of year. Combine lines 3, 4, and 5 (must equal Part X, line 33, column (B))			4,8	31
Par	t XII Financial Statements and Reporting				-
	Check If Schedule O contains a response to any question in this Part XII				X
				Yes	No
1	Accounting method used to prepare the Form 990: Cash X Accrual Other		12.25	-See	1
	If the organization changed its method of accounting from a prior year or checked "Other," explain in Schedule C		1	1	
2a	Were the organization's financial statements compiled or reviewed by an independent accountant?		2a	X	
ь	Were the organization's financial statements audited by an independent accountant?		2b		X
c	If "Yes" to line 2a or 2b, does the organization have a committee that assumes responsibility for oversight of the audit,				
	review, or compilation of its financial statements and selection of an independent accountant?		2c	X	
			101103-0110	X2.02	521
	If the organization changed either its oversight process or selection process during the tax year, explain in Sch	edule O.		COLD-FLY	
d	If the organization changed either its oversight process or selection process during the tax year, explain in Schulf "Yes" to line 2a or 2b, check a box below to indicate whether the financial statements for the year were issue				
d	If "Yes" to line 2a or 2b, check a box below to indicate whether the financial statements for the year were issue separate basis, consolidated basis, or both:				
d	If "Yes" to line 2a or 2b, check a box below to indicate whether the financial statements for the year were issue				
	If "Yes" to line 2a or 2b, check a box below to indicate whether the financial statements for the year were issue separate basis, consolidated basis, or both:	d on a		1000	
	If "Yes" to line 2a or 2b, check a box below to indicate whether the financial statements for the year were issue separate basis, consolidated basis, or both:           Image: The separate basis         Image: Consolidated basis         Image: Consolid	d on a	3a		x
3a	If "Yes* to line 2a or 2b, check a box below to indicate whether the financial statements for the year were issue separate basis, consolidated basis, or both: X Separate basis Consolidated basis Both consolidated and separate basis	d on a ngle Audit	3a		x

Form 990 (2010)

032012 12-21-10

SCHEDULE C (Form 990 or 990-EZ)	Political Campaigr	n and Lobbyi	ng Activities	OMB No. 1545-0047
(Form 550 or 550-E2)	For Organizations Exempt From Inco	ome Tax Under section	n 501(c) and section 527	2010
Department of the Treasury Internal Revenue Service	Complete if the organization is descri	bed below. Attach arate instructions.	to Form 990 or Form 990-E2	Z. Open to Public Inspection
f the organization answ	ered "Yes," to Form 990, Part IV, line 3, or I	Form 990-EZ, Part V, I	ine 46 (Political Campaign A	ctivities), then
<ul> <li>Section 501(c)(3) orga</li> </ul>	anizations: Complete Parts I-A and B. Do not o	complete Part I-C.		
	than section 501(c)(3)) organizations: Comple	te Parts I-A and C belo	w. Do not complete Part I-B.	
	tions: Complete Part I-A only.			
	ered "Yes," to Form 990, Part IV, line 4, or I		이 것 같은 것 같	
이 방법에 가장 것은 것을 가지 않는 것을 것 같아. 귀엽이 가지 않는 것이 같아.	inizations that have filed Form 5768 (election		아이들은 아무렇게 집에 걸려 가지 않는 것이 가지 않는 것이 같아. 나는	Y 2 2 1월 10 1일 2010 12 12 12 12 12 12 12 12 12 12 12 12 12
그는 한 것 같은 것이 같이 있는 것이 같이 많이 많다.	inizations that have NOT filed Form 5768 (ele		그 같은 것이 같은 것이 같은 것이 같이 많이 많이 많이 많이 많이 했다.	한 것은 것은 것은 것을 잘 하는 것을 알았다.
이 이 이가 집을 수가 없는 것이 없는 것 같아? 것 같아?	ered "Yes," to Form 990, Part IV, line 5 (Pro	xy Tax), or Form 990-	EZ, Part V, line 35a (Proxy Ta	ix), then
<ul> <li>Section 501(c)(4), (5),</li> <li>Name of organization</li> </ul>	or (6) organizations: Complete Part III.		Employ	ver identification number
name of organization	THERMOSTAT RECYCLING C	ORPORATION	Linpio	54-1830284
Part I-A Comple	te if the organization is exempt un	der section 501/c	) or is a section 527 or	ganization.
		•		
1 Provide a description	n of the organization's direct and indirect polit	tical campaign activities	s in Part IV.	
2 Political expenditure	s		►\$	
~ <u>^ 4</u>	CO 20 STATE PROVIDENT AND A STATE OF THE COMPLEX PROVIDENT	the state of the s	and an and a state of the state	
	te if the organization is exempt un			
1 Enter the amount of	any excise tax incurred by the organization u	nder section 4955		
2 Enter the amount of	any excise tax incurred by organization mana	gers under section 49:	ו	Yes No
3 If the organization in	curred a section 4955 tax, did it file Form 472	U for this year?		
b If "Yes," describe in	de?			
	te if the organization is exempt un	der section 501(c	), except section 501/c	1(3).
The second se	ectly expended by the filing organization for a			N-1-
2 Enter the amount of	the filing organization's funds contributed to wities	other organizations for	section 527	
	n expenditures. Add lines 1 and 2. Enter here			
4 Did the filing organiz	ation file Form 1120-POL for this year?			Yes No
5 Enter the names, ad made payments. For contributions receive	dresses and employer identification number ( each organization listed, enter the amount p ad that were promptly and directly delivered to nittee (PAC). If additional space is needed, pro	EIN) of all section 527 p aid from the filing organ o a separate political or	colitical organizations to which nization's funds. Also enter the ganization, such as a separate	the filing organization amount of political
(a) Name	(b) Address	(c) EIN	(d) Amount paid from filing organization's funds. If none, enter -0-,	(e) Amount of political contributions received and promptly and directly delivered to a separate political organization. If none, enter -0.
	n Act Notice, see the Instructions for Form	Victorial and the second states of the	Schedule C (F	THE REPORT OF A DESCRIPTION OF A DESCRIP

032041 02-02-11

Part II-A Complete if the orga (election under sect		empt under sectio	CORPORATION n 501(c)(3) and file	d Form 5768	
Check  Check  If the filing organizat		filiated group,			
Check 🕨 🛄 if the filing organizat	ion checked box A a	and "limited control" pro	ovisions apply.		
	s on Lobbying Exp itures" means amo	enditures unts paid or incurred.	i i	(a) Filing organization's totais	(b) Affiliated group totals
1a Total lobbying expenditures to influ	ence public opinion	(grass roots lobbying)			8
b Total lobbying expenditures to influ	ence a legislative bo				
c Total lobbying expenditures (add lin					
d Other exempt purpose expenditure	\$				
e Total exempt purpose expenditures	add lines 1c and 1	d)			
f Lobbying nontaxable amount. Enter	r the amount from ti	ne following table in bot	h columns.		
If the amount on line 1e, column (a) or	(b) is: The lo	bbying nontaxable am	ount is:	State And A	
Not over \$500,000	20% o	f the amount on line 1e		E. Which Every	
Over \$500,000 but not over \$1,000	,000 \$100,0	00 plus 15% of the exc	ess over \$500,000.		
Over \$1,000,000 but not over \$1,50	0,000 \$175,0	00 plus 10% of the exc	ess over \$1,000,000.		Contraction and the second
Over \$1,500,000 but not over \$17,0	000,000 \$225,0	00 plus 5% of the exce	ss over \$1,500,000.		
Over \$17,000,000	\$1,000	,000.			Taking in the state
	4-Year Av ations that made a		n do not have to compl		Yes N
col		he instructions for line anditures During 4-Yes	es 2a through 2f on pag	ge 4.)	
	Coppying Expe	Inditures During 4- re	ar Averaging Period		
Calendar year (or fiscal year beginning in)	<b>(a)</b> 2007	<b>(b)</b> 2008	(c) 2009	(d) 2010	(e) Total
				2012	
2a Lobbying nontaxable amount					
2a Lobbying nontaxable amount b Lobbying ceiling amount (150% of line 2a, column(e))				1.17.12	
b Lobbying ceiling amount					
b Lobbying ceiling amount (150% of line 2a, column(e))					
b Lobbying ceiling amount (150% of line 2a, column(e)) c Total lobbying expenditures					

Schedule C (Form 990 or 990-EZ) 2010

----

032042 02-02-11

-----

14

....

....

## Schedule C (Form 990 or 990 EZ) 2010 THERMOSTAT RECYCLING CORPORATION 54-1830284 Page 3 Part II-B Complete if the organization is exempt under section 501(c)(3) and has NOT filed Form 5768 (election under section 501(h)).

		(8		(6	
		Yes	No	Amo	ount
1	During the year, did the filing organization attempt to influence foreign, national, state or	N. PERSON	8.16.166	100	2A
	local legislation, including any attempt to influence public opinion on a legislative matter		and the	5.344.96	
	or referendum, through the use of:	152.424	S14.		
	Volunteers?				
	Paid staff or management (include compensation in expenses reported on lines 1c through 1)?			and the set	
c I	Media advertisements?				
d	Mallings to members, legislators, or the public?	1			
	Publications, or published or broadcast statements?				
f	Grants to other organizations for lobbying purposes?				
	Direct contact with legislators, their staffs, government officials, or a legislative body?				
h	Rallies, demonstrations, seminars, conventions, speeches, lectures, or any similar means?				
1	Other activities? If "Yes," describe in Part IV				
	Total, Add lines 1c through 1i	日に一道	推開した		
2a	Did the activities in line 1 cause the organization to be not described in section 501(c)(3)?				
b	If 'Yes,' enter the amount of any tax incurred under section 4912	2.11 G.A	234-11-20		
c	If "Yes," enter the amount of any tax incurred by organization managers under section 4912				
d	If the filing organization incurred a section 4912 tax, did it file Form 4720 for this year?		1.		1
art	III-A Complete if the organization is exempt under section 501(c)(4), section	on 501(c)	(5), or se	ction	
	501(c)(6).	200	1//104		
				Yes	N
1	Were substantially all (90% or more) dues received nondeductible by members?		1		
	Did the organization make only in house lobbying expenditures of \$2,000 or less?		2	X	
3 1	Did the organization agree to carryover lobbying and political expenditures from the prior year?		3		2
1	"Yes." Dues, assessments and similar amounts from members		1		
2	Section 162(e) nondeductible lobbying and political expenditures (do not include amounts of politic	al	1802		
	expenses for which the section 527(f) tax was paid).		H LES		
a	Current year				
			2a		
	Carryover from last year				
b	Carryover from last year Total		2b		
b c	Carryover from last year Total Aggregate amount reported in section 6033(e)(1)(A) notices of nondeductible section 162(e) dues		2b 2c		
ь с 3	Total Aggregate amount reported in section 6033(e)(1)(A) notices of nondeductible section 162(e) dues		2b 2c		
b c 3 4	Total	:ess	2b 2c		
ь с 3 4	Total Aggregate amount reported in section 6033(e)(1)(A) notices of nondeductible section 162(e) dues If notices were sent and the amount on line 2c exceeds the amount on line 3, what portion of the exc	ess Iolitical	2b 2c 3		
b c 3 4	Total Aggregate amount reported in section 6033(e)(1)(A) notices of nondeductible section 162(e) dues If notices were sent and the amount on line 2c exceeds the amount on line 3, what portion of the exc does the organization agree to carryover to the reasonable estimate of nondeductible lobbying and p	ess Iolitical	2b 2c 3		
b c 3 4	Total Aggregate amount reported in section 6033(e)(1)(A) notices of nondeductible section 162(e) dues If notices were sent and the amount on line 2c exceeds the amount on line 3, what portion of the exc does the organization agree to carryover to the reasonable estimate of nondeductible lobbying and p expenditure next year?	ess Iolitical	2b 2c 3		

032043 02-02-11

15

Schedule C (Form 990 or 990-EZ) 2010

## SCHEDULE O (Form 990 or 990-EZ)

Department of the Treasury Internal Revenue Service

Name of the organization

Complete to provide information for responses to specific questions on Form 990 or 990-EZ or to provide any additional information. Attach to Form 990 or 990-EZ.

Supplemental Information to Form 990 or 990-EZ



OMB No. 1545-0047

THERMOSTAT RECYCLING CORPORATION

54-1830284

FORM 990, PART VI, SECTION A, LINE 6: THE INITIAL MEMBERS OF THIS

CORPORATION SHALL BE GENERAL ELECTRIC CORPORATION, WHITE-RODGERS

CORPORATION, AND HONEYWELL INC. EACH SUCH CORPORATION SHALL BE DEEMED AN

ORIGINAL MEMBER OF THE CORPORATION, AND ALL THREE CORPORATIONS MAY BE

REFERRED TO COLLECTIVELY IN THE BY-LAWS AS THE ORIGINAL MEMBERS.

FROM TIME TO TIME, THE BOARD OF DIRECTORS MAY INVITE OTHER THERMOSTAT MANUFACTURERS TO PARTICIPATE AS MEMBERS IN THE CORPORATION. SUCH A CORPORATION SHALL BECOME A MEMBER ONLY UPON PAYMENT OF FEES AS PROVIDED UNDER ARTICLE VII OF THE BY-LAWS.

FORM 990, PART VI, SECTION A, LINE 7A: THERE SHALL BE A NOMINATING COMMITTEE OF THE BOARD OF DIRECTORS, WHICH SHALL CONSIST OF THREE DIRECTORS, ALL OF WHOM ARE EMPLOYED BY ORIGINAL MEMBERS. ONE MONTH PRIOR TO THE ANNUAL MEETING OF THE CORPORATION, THE NOMINATING COMMITTEE SHALL APPROVE A SLATE OF NOMINEES MEETING THE QUALIFICATIONS SET FORTH IN SECTION 2 TO BE SUBMITTED TO THE MEMBERS FOR ELECTION AT THE ANNUAL MEETING.

FORM 990, PART VI, SECTION B, LINE 11: A COPY OF FORM 990 IS PROVIDED TO ALL GOVERNING MEMBERS BEFORE IT IS FILED. A REASONABLE AMOUNT OF TIME IS ALLOWED FOR THE GOVERNING MEMBERS TO REVIEW THE FORM 990 AND PROVIDE COMMENTS.

FORM 990, PART VI, SECTION B, LINE 15: COMPENSATION IS ESTABLISHED BY THE NATIONAL ELECTRICAL MANUFACTURERS ASSOCIATION (NEMA). NEMA UTILIZES

 INDEPENDENT CONSULTANTS AND COMPARABILITY DATA, AMONG OTHER METHODS, TO

 LHA For Paperwork Reduction Act Notice, see the Instructions for Form 990 or 990-EZ.
 Schedule O (Form 990 or 990-EZ) (2010)

 032211 01-24-11
 16

8380519 769045 069743.001 2010.03050 THERMOSTAT RECYCLING CORPOR 06974301

40

ame of the organization THERMOSTAT RECYCLING CORPORATION	Employer identification number 54-1830284
DETERMINE THE COMPENSATION OF THE ORGANIZATION'S	EXECUTIVE DIRECTOR.
FORM 990, PART VI, SECTION C, LINE 19: TRC MAKES CONFLICT OF INTEREST POLICY, AND FINANCIAL STATEM PUBLIC UPON REQUEST (VIA E-MAIL OR MAIL).	
PART XII, LINE 2C - THIS PROCESS HAS REMAINED UNC	CHANGED FROM THE PRIOR
EAR.	
02212 11-24-11 17	Schedule O (Form 990 or 990-EZ) (201

	iuary 2011) of the Treasury enuit Service		•	ization Return		OWB	No. 1545-1709
		75 (2015) (0.000)					• [V]
If you a     Do not c     Electron     required     of time to     Personal     visit www     Part I     A corpore     Part I     All other	are filing for an Additio omplete Part II unless ic filing (e-file). You of to file Form 990-T), or a of file any of the forms i Benefit Contracts, why vis.gov/efile and click Automatic 3 ation required to file For y corporations (including ome fax returns. Name of exempt or THERMOSTAT Number, street, an 1300 NORTH	nal (Not Automatic) : s you have already be an electronically file Fo an additional (not auto sted in Part I or Part II ich must be sent to th on e-file for Charities a -Month Extensio irm 990-T and request 1120-C filers), partne ganization C RECYCLING iroom or sulte no. If a I 17TH STREI	3-Month Extension, of en granted an automa arm 8868 if you need matic) 3-month extensive with the exception of e IRS in paper format & Nonprofits. In of Time. Only su ing an automatic 6-mi rships, REMICs, and the CORPORATIO P.O. box, see instruc ST , NO , 175	tions.	2 of this form), viously filed Fo of time to file (i ally file Form 8 in for Transfers / tails on the electron tails on tails on the electron tails on tails	rm 8868. 3 months for 368 to reque Associated V :tronic filing sion of time	a corporation st an extension Vith Certain of this form, ►
Enter the	Return code for the re	2 10 E	ion is for (file a separa	te application for each return)			[0]1
Applicati	ion		Return	Application			Return
Is For			Code	Is For			Code
Form 990			01	Form 990-T (corporation)			07
Form 990	the second s		02	Form 1041-A			08
Form 990	A DECEMBER OF		03	Form 4720			09
Form 990	and department of the second se	a) termet)	04	Form 5227 Form 6069			10
	D-T (sec. 401(a) or 408 D-T (trust other than ab		06	Form 8870			12
Telepi If the If this box 1 I re is f	hone No. > 703-8 organization does not is for a Group Return, . If it is for part of	A 41-3200 have an office or place enter the organization the group, check this month (6 months for a 2011, to file sturn for: )10_ or	e of business in the U 's four digit Group Ex- box	EET, NO. 1752 – FAX No. mitted States, check this box emption Number (GEN) ach a list with the names and El to file Form 990-T) extension of tion return for the organization ad ending	If this is fo Ns of all memb time unt3	r the whole of	group, check this
⊡ 3a lft	2011년 1월 11일 전에 1월 11일 (1998) - 2011	ing period orm 990-BL, 990-PF, 9		ion: Initial return	Final retur		
	nrefundable credits. S	Automatical Automatica Automatical Automatical Automatica	0	and the debter and the second	3a	\$	0
	his application is for Fe timated tax payments		승규는 것이 집에 집에 있는 것이 없다.	refundable credits and llowed as a credit.	36	s	0
	lance due. Subtract li	ne 3b from line 3a. linc	lude your payment wi	th this form, if required,	1.5		0
by		ic Federal Tax Payme		orm 8868, see Form 8453-EO a	30	9	

Customer Type	Business Name	Address	City	ZIPCODE	Total
CONTRACTOR	A-1 GUARANTEED	1768 BROADWAY	VALLEJO	94589	1
	BUCKLEY PARNELL HEAT & AIR	5990 DEVECCHI AVE	CITRUS HEIGHTS	95621	1
	CHIMNEY KRAFT	700 NORTHCREST DRIVE	CRESCENT CITY	95531	1
	GOODCENTS	1322 DUPONT COURT	MANTECA	95336	6
	MAKI HEATING & AIR CONDITIONING, INC.	105 GUM LANE	AUBURN	95603	1
	MATRIX HG, INC.	2355 WHITMAN RD. SUITE A	CONCORDIA	94518	2
	MCCLELLAND Air CONDITIONING	801 MARAUDER STREET	СНІСО	95973	2
	RICHARD HEATH & ASSOCIATES, INC	9480 TELSTAR AVENUE SUITE 2	El Monte	91731-0000	2
	YUBA-SUTTER HHW FACILITY	3001 N LEVEE ROAD	MARYSVILLE	95901	1
	BONNEY PLUMBING, HEATING & AIR	3906 KRISTI COURT	SACRAMENTO	95827	1
	BILL HOWE HEATING & AIR	1364 MORENA BLVD #A	SAN DIEGO	92110	1
	ONE HOUR HEATING & A/C	415 20TH STREET	BAKERSFIELD	93301	1
HHW FACILITY	ALAMEDA COUNTY HOUSEHOLD HAZ. WASTE PROGRAM	2091 W WINTON AVE	HAYWARD	94545	5
		2091 W. WINTON AVE.	HAYWARD	94545	1
	AMADOR COUNTY WASTE MANAGEMENT DEPT.	810 COURT STREET	JACKSON	95642	5
	BAY COUNTIES WASTE SERVICES	301 CARL ROAD	SUNNYVALE	94089-0000	2
	BUENA VISTA HHW FACILITY	150 ROUNDTREE LANE	WATSONVILLE	95076-0000	3
	BUTTE REGIONAL HHW COLLECTION FACILITY	1101 MARADER ST.	СНІСО	95973-0000	3
	CASTRO VALLEY SANITARY DISTRICT	21040 MARSHALL STREET	CASTRO VALLEY	94546	2
	Chicago Grade Landfill HHW	HWY 41	Atascadero	93422	1
	CITY OF FREMONT PHHWCF	41149 BOYCE ROAD	FREMONT	94538	1
	CITY OF HIGHLAND	27215 BASELINE STREET	HIGHLAND	92346	1
	CITY OF MADERA PUBLIC WORKS	1030 S. GATEWAY DRIVE	MADERA	93637	1
	CITY OF SACRAMENTO PHHWCF	8491 FRUITRIDGE ROAD	SACRAMENTO	95826	1
	CITY OF SAN DIEGO, MIRAMAR HHWCF	5161 CONVOY STREET	SAN DIEGO	92111-0000	1
	CITY OF SANTA MARIA HHW FACILITY	2065 E. MAIN STREET	SANTA MARIA	93454	2
	Cold Canyon Landfill HHW	HWY 227	SAN LUIS OBISPO	93401-0000	1

				_
COLUSA COUNTY HHW PROGRAM	1215 MARKET STREET	COLUSA	95932-0000	2
COUNTY OF MARIPOSA	5593 HWY 49 NORTH	MARIPOSA	95338	6
COUNTY OF SAN DIEGO HHW	324 MAPLE STREET	RAMONA	92065	1
COUNTY OF SANTA CLARA	1555 BERGER DR SUITE 300	SAN JOSE	95112	2
COUNTY OF TUOLUMNE SOLID WASTE DIVISION	2 SOUTH GREEN ST.	SONORA	95370	3
COUNTY OF VENTURA-	800 SOUTH VICTORIA AVE	VENTURA	93009-1650	2
CV STRATEGIES	42600 CAROLINE COURT SUITE 102	PALM DESERT	92211	1
CYPRESS CITY HALL	5275 ORANGE AVENUE	CYPRESS	90630	4
DEL NORTE COUNTY TRANSFER STATION	1700 STATE STREET	CRESCENT CITY	95531	1
DELTA HHW COLLECTION FACILITY	2550 PITTSBURG-ANTIOCH HWY	Pittsburg	94509-1373	1
EL DORADO COUNTY ENVIRONMENTAL MGMT. DEPT.	2850 FOURLANE COURT	PLACERVILLE	95667	1
GLEN COUNTY HOUSEHOLD HAZARDOUS WASTE FACILITY	5700 COUNTY ROAD 33	ARTOIS	95913-0000	2
HUMBOLDT WASTE MANAGEMENT AUTHORITY	1059 W. HAWTHORNE ST.	EUREKA	95501-0000	1
KERN COUNTY SPECIAL WASTE FACILITY	17035 FINNIN AVE. #2	MOJAVE	93501	1
	3301 BOWMAN ROAD	RIDGECREST	93555	1
	4951 STANDARD ST.	BAKERSFIELD	93308-4531	1
LUCIA MAR UNIFIED SCHOOL DISTRICT	222 STANLEY AVE	ARROYO GRANDE	93420	1
MADERA COUNTY HHW COLLECTION FACILITY	21739 ROAD 19	CHOWCHILLA	93610	2
MADERA COUNTY HHW COLLECTION FACILITY	2037 W. CLEVELAND AVE	MADERA	93637	2
MARIN COUNTY HOUSEHOLD HAZARDOUS WASTE FACILITY	565 JACOBY STREET	SAN RAFAEL	94901	2
MENDOCINO SOLID WASTE MANAGEMENT AUTHORITY	298A PLANT ROAD	UKIAH	95482	1
MERCED COUNTY HHW	260 E 15TH ST.	MERCED	95341-6216	1
	6040 N. HIGHWAY 59	MERCED	95340	1
Morro Bay/Cayucos Waste Water Plant	160 Atascadero Road	Morro Bay	93442	1
NEVADA COUNTY H.H.W. FACILITY	14741 WOLF MTN. RD.	GRASS VALLEY	95949	4
Nipomo Household Hazardous Waste Drop-Off	509 Southland	Nipomo	93444	1
ORO LOMA SANITARY DISTRICT	2600 GRANT AVE	SAN LORENZO	94580-1838	2
Palo Alto Public Works Dept	2501 Embarcadero Way	Palo Alto	94303	1
Paso Robles Landfill HHW	Hwy 46 East	Paso Robles	93446	1
PERMANENT HHW COLLECTION FACILITY	50 NATOMA ST.	FOLSOM	95630	2

RETAIL

PARC ENVIRONMENTAL	2706 S RAILROAD AVE	FRESNO	93725	2
RAHAC HTG & COOLING INC.	1326 BLOSSOM STREET	GLENDALE	91201-0000	1
			91201-2305	1
SALINAS VALLEY SOLID WASTE HHWCF	139 SUN STREET	SALINAS	93901	1
SAN BERNADINO COUNTY HHW	2824 EAST W STREET, BLDG 302	SAN BERNADINO	92408-0000	2
SAN JOAQUIN COUNTY HHW	7850 R.A. BRIDGEFORD STREET	STOCKTON	95206	3
SAN LUIS OBISPO COUNTY IWA	870 OSOS STREET	SAN LUIS OBISPO	93401-0000	2
SAN MATEO COUNTY HHW FACILITY	32 TOWER ROAD	SAN MATEO	94402	1
SOUTH TAHOE REFUSE TRANSFER STATION	2140 Ruth AVE.	SOUTH LAKE TAHOE	96150	2
TEHAMA COUNTY/RED BLUFF LANDFILL	19995 PLYMIRE ROAD	RED BLUFF	96080	4
VENTURA HOUSEHOLD HAZARDOUS WASTE FACILITY	336 SAN JON ROAD	VENTURA	93002	2
WEST CONTRA COSTA PERMANENT HHW	101 PITTSBURG AVENUE	RICHMOND	94801-0000	2
YOLO COUNTY CENTRAL LANDFILL	44090 COUNTY ROAD 28H	WOODLAND	95776	2
	44090 COUNTY RD 28 H	WOODLAND	95776	1
CLEAN HARBORS EVS	500 MECHAM ROAD	PETALUMA	94952	1
WESTERN PLACER WASTE MANAGEMENT AUTHORITY	NORTECH WASTE 3195 ATHENS AVE	LINCOLN	95648	2
CITY OF REDDING SOLID WASTE	2255 ABERNATHY LANE	REDDING	96003	1
CITY OF CARPINTERIA	5775 CARPINTERIA AVE.	CARPINTERIA	93013	2
CITY OF SAN DIEGO, HHW	5161 CONVOY STREET	SAN DIEGO	92111	1
AAA AIR & HEATING	5644 E. WESTOVER	FRESNO	93727	1
EDH FIRE STATION #86	3670 BASS LAKE ROAD	EL DORADO HILLS	95762	2
RDC EM BUILDING C	2850 FAIRLANE COURT, BUILDING C	PLACERVILLE	95667	1
CTY OF TUOLUMNE, CA SIERRA TRANSFER STATION	11111 SCOFIELD ST	BIG OAK FLAT	95305	1
REGIONAL WATER QUALITY CONTROL PLANT	2501 EMBARCADERO WAY	Palo Alto	94303	1
KERN COUNTY WASTE MANAGEMENT	4951 STANDARD ST.	BAKERSFIELD	93308	2
ANTIOCH ACE HARDWARE	501 SUNSET DRIVE	ANTIOCH	94509-0000	1
BERKELEY ACE HARDWARE	2145 UNIVERSITY AVENUE	BERKELEY	94704-0000	1
BILL'S ACE HARDWARE	3503 PACHECO BLVD.	MARTINEZ	94553-0000	2
BRENTWOOD ACE HARDWARE	8900 BRENTWOOD BLVD, STE J	BRENTWOOD	94513-0000	1
LAUREL ACE HARDWARE	4024 MACARTHUR BLVD	OAKLAND	94619	1

	OAKLEY ACE HARDWARE	305 4TH STREET	OAKLEY	94561-0000	1
	PITTSBURG ACE HARDWARE	125 E. LELAND ROAD	Pittsburg	94565-0000	1
	Orchard Supply Hardware	825 Oak Park Blvd	Pismo Beach	93449	1
		2005 Theatre Drive	Paso Robles	93446	1
	Miners (N)	553 W. Tefft	Nipomo	93444	1
	Cambria Hardware	2345 Village Ln.	Cambria	93428	1
	SAN LUIS OBISPOS COUNTY IWMA	870 OSOS STREET	SAN LUIS OBISPO	93401-0000	7
	Miner's Ace Hardware (LO)	1080 Los Osos Valley Rd.	Los Osos	93402	1
	Pismo Beach True Value Hardware	930 Price St.	Pismo Beach	93449	1
	Lowes	2445 Golden Hills Rd.	Paso Robles	93446	1
	Miner's Ace Hardware (MB)	510 Atascadero Rd.	Morro Bay	93442	1
	Home Depot	905 El Camino Real	Atascadero	93422	1
		1551 Froom Ranch Wy	SAN LUIS OBISPO	93405	1
	Miner's Ace Hardware (AT)	9370 El Camino Real	Atascadero	93422	1
	KMart	3980 El Camino Real	Atascadero	93422	1
		1570 W. Branch St.	ARROYO GRANDE	93420	1
	Costco	1540 Froom Ranch Rd.	SAN LUIS OBISPO	93405	1
	Miners (SLO) formerly Pac. Home & Garden	2034 Santa Barbara	SAN LUIS OBISPO	93401	1
	Brisco's True Value Hardware	1005 El Camino Real	ARROYO GRANDE	93420	1
	Decou Lumber & Ace Hardware (AT)	8965 El Camino Real	Atascadero	93422	1
	Hewitt Hardware	428 Main St.	TEMPLETON	93465	1
	Miner's Ace Hardware (AG)	186 Station Way	Arroyo Grande	93420	1
	Miner's Ace Hardware (GB)	1056 Grand Ave.	Grover Beach	93433	1
	Blake's True Value Home Center	1701 Riverside Ave.	Paso Robles	93446	1
Wholesaler/Dist	AIR COLD SUPPLY	206 COMMERCIAL STREET	SAN JOSE	95112	1
		640 AVON AVE	AZUSA	91702-2044	2
	AIR COLD-A FERGUSON ENTERPRISE	11244 PLAYA COURT BRANCH 1048	CULVER CITY	90230	1
		1144 WEST AVENUE, L-12 BRANCH 1053	LANCASTER	93534	1
		1224 NORTH MARSHALL BRANCH 1581	EL CAJON	92020	2
		12841 PRODUCTION PLACE BRANCH 1055	VICTORVILLE	92395	1

		I	- I I	
	1346 SOUTH CLAUDINA STREET BRANCH 692	ANAHEIM	92805-6234	
	13500 SATICOY STREET	VAN NUYS	91402	
	149 B GRANADA DRIVE BRANCH 1894	SAN LUIS OBISPO	93401-7316	
	2750 SOUTH TOWNE AVENUE BRANCH 1183	POMONA	91766	
	2751 DURAHART STREET BRANCH 570	RIVERSIDE	92507	
	289 NORTH MCARTHUR WAY BRANCH 1081	UPLAND	91786	
	3550 LA CRUZ WAY BRANCH 1893	Paso Robles	93446	
	429 MADERA STREET BRANCH 1059	SAN GABRIEL	91776	
	887 LAWRENCE DRIVE BRANCH 1056	NEWBURY PARK	91320	
ALLIED REFRIGERATION	1211 EAST EDINGER AVENUE	TUSTIN	92780-0000	
	1375 EAST 15TH STREET	LOS ANGELES	90021-0000	
	15558 CABRITO ROAD	VAN NUYS	91406-0000	
	1928 DON LEE PLACE	ESCONDIDO	92029-0000	
	199 SOUTH MARSHALL STREET	EL CAJON	92020-0000	
	2170 COMMERCE AVENUE, UNIT U	CONCORD	94520-0000	
	2175 ADAMS AVENUE	SAN LEANDRO	94577-0000	
	2300 EAST 28TH STREET	SIGNAL HILL	90755-0000	
	306 SOUTH NINTH AVENUE	CITY OF INDUSTRY	91746-0000	
	34660 DATE PALM DRIVE	CATHEDRAL CITY	92234-0000	
	404 S. I STREET	SAN BERNADINO	92410-0000	
	702 EAST GISH ROAD	SAN JOSE	95112-0000	
	7823 OSTROW STREET	SAN DIEGO	92111-0000	
	8480 HIGUERA STREET	CULVER CITY	90232-0000	
	1256 PRICE AVE.	POMONA	91767-5840	
AMERICAN REFRIGERATION SUPPLIES INC.	1086 KRAEMER PL.	ANAHEIM	92806-0000	
	1405-2 GRANITE LN.	MODESTO	95351-0000	
	145 11TH ST.	SAN FRANCISCO	94103-0000	
	1501 POMONA RD. STE. 102	CORONA	92880-0000	
	245 SUTTON PL.	SANTA ROSA	95407-0000	
	2703 5TH ST. STE 7	SACRAMENTO	95818-0000	

	325 5TH ST.	OAKLAND	94607-0000	
	399 S. ARROWHEAD AVE.	SAN BERNARDINO	92408-0000	
	444 LITTLEFIELD	S SAN FRANCISCO	94080-0000	
	6110 VALLEY VIEW AVE.	BUENA PARK	90620-0000	
	740 E. HAZELTON AVE.	STOCKTON	95203-0000	
	7874 RONSON RD.	SAN DIEGO	92111-0000	
	910 JUSTIN AVE.	GLENDALE	91201-0000	
ATWATER SUPPLY	1903 FRIENDSHIP DRIVE	EL CAJUN	92020	
	42655 RIO NEDO	TEMECALA	92590	
	518 EAST BALL ROAD	ANAHEIM	92805	
Baker Distributing Co.	1295 EMERALD AVE. SUITE D	MODESTO	95351-0000	
	1351 OLD BAYSHORE	SAN JOSE	95112-0000	
	1501 MINNESOTA ST.	SAN FRANCISCO	94107-0000	
	2375 DAVIS ST.	SAN LEANDRO	94577-2205	
	300 WEST ROBLES BLDG J.	SANTA ROSA	95407-0000	
	849 WEST 8TH ST.	СНІСО	95926-0000	
	5449 EAST LAMONA AVE.	FRESNO	93703-0000	
	6800 SIERRA COURT, SUITE N	DUBLIN	94568-0000	
	2138 ZANKER ROAD	SAN JOSE	95131-2108	
	428 NORTH CANAL ST.	SAN FRANCISCO	94107-0000	
	3020 SOUTH KILSON DRIVE	SANTA ANA	92707-0000	
	149 UNION AVENUE	BAKERSFIELD	93307-0000	
	25978 BUSINESS CENTER DRIVE	Redlands	92374-0000	
	575 CARDIFF STREET	CORONA	92879-0000	
	9355 REMICK AVENUE	ΡΑϹΟΜΙΑ	91331-0000	
	16253 OMELAS STREET	IRWINDALE	91706-0000	
	9610 DESOTO AVENUE	CHATSWORTH	91311-0000	
	849 WEST 8TH STREET	СНІСО	95928	
	180 HEGENBERGER LOOP, STE A & B	OAKLAND	94621-0000	
Baker Distributing Company	5474 Complex Street Suite 502	SAN DIEGO	92123	

	16253 ORNELAS ST	IRWINDALE	91706	1
BURKE ENGINEERING COMPANY	1225 NORTH FIFTH STREET	SAN JOSE	95112-0000	1
	1312 ALLEC ST.	ANAHEIM	92805-0000	1
	155 W. VICTORIA ST.	LONG BEACH	90805-0000	1
	3190 ORANGE GROVE AVE. A	NORTH HIGHLANDS	95660	1
	3190 ORANGE GROVE AVENUE	NORTH HIGHLANDS	95660-0000	2
	3190-A ORANGE GROVE AVE.	N. HIGHLANDS	95660-5706	1
	4250 PEPSI DR # D	SAN DIEGO	92111-0000	1
	6605 ODESSA AVENUE	VAN NUYS	91406-0000	1
	7303 EDGEWATER DRIVE, #A	OAKLAND	94621-3016	1
	74488 VILLAGE DR	CHINO	90708-0000	1
	9700 FACTORIAL WAY	El Monte	91733-1799	8
	1790 IOWA AVENUE	RIVERSIDE	92507	1
	1225 N. 5TH STREET	SAN JOSE	95112	1
	1225 N. FIFTH STREET	SAN JOSE	95112	1
CALIFORNIA COOLING	1922 FRIENDSHIP DRIVE	EL CAJON	92020-0000	1
	239 W. ORANGE AVE	EL CENTRO	92243-0000	2
	622 S. VINEWOOD ST.	ESCONDIDO	92029-0000	1
CALIFORNIA COOLING SUPPLY	14718 RAYMER ST. SUITE C	VAN NUYS	91405	1
CALIFORNIA REFRIGERATION SUPPLY INC	1718 FAIRWAY DR	SAN LEANDRO	94577-0000	1
CASS, INC	2730 PERALTA STREET	OAKLAND	94607	1
CFM EQUIPMENT DIST.	1644 MAIN AVE. SUITE 1	SACRAMENTO	95838-0000	1
CONTROLCO	15375 BARRANCA PKWY, I - 104	IRVINE	92618	1
	210 VAN NESS	FRESNO	93721-0000	1
	251 OPPORTUNITY STREET, B	SACRAMENTO	95838	1
	320 KENTUCKY STREET	BAKERSFIELD	93305	1
	35 DORMAN, #2	SAN FRANCISCO	94124	1
	5600 IMHOTT DRIVE, SUITE G	CONCORD	94520	
	840 66TH AVENUE	OAKLAND	96421	
DAN GOETZ WHOLESALE OUTLET INC	335 O'HAIR COURT, SUITE A	SANTA ROSA	95407	1

DIAL ONE SERVICE EXPERTS	4670 PACIFIC STREET, STE. 100	ROCKLIN	95677-0000	1
FACSCO	1528 N. THESTA STREET	FRESNO	93703-0000	2
FERGUSON HEATING & COOLING	605 EAST CERRITOS AVENUE	ANAHEIM	92805	1
	640 AYON AVENUE BRANCH 1050	AZUSA	91702	1
	903 NORTH MARKET BOULEVARD	SACRAMENTO	95834	1
	9349 OSO AVENUE BRANCH 1049	CHATSWORTH	91702	1
	81925 INDUSTRIAL PLACE	INDIO	92201	1
FIX AIR AUTHORIZED Trane PARTS	890 SERVICE ST., UNIT A	SAN JOSE	95112-0000	1
GEARY PACIFIC SUPPLY	1161 W. BRADLEY AVE.	EL CAJON	92030-1503	1
	1162 W. BRADLEY AVE.	EL CAJON	92030-1503	1
	1200 E. CERRITOS AVENUE	ANAHEIM	92805-0000	1
	31050 HUNTWOOD AVENUE	HAYWARD	94544-0000	2
	333 S. TEILMAN AVE.	FRESNO	93706-0000	2
	333 S. TEILMAN AVENUE	FRESNO	93706-0000	1
	3443 NIKI WAY	RIVERSIDE	92507-6812	1
	4365 JETWAY COURT	NORTH HIGHLANDS	95660-5701	2
	6421 BOX SPRINGS BLVD.	RIVERSIDE	92507-0000	2
	6918 VALJEAN AVENUE	VAN NUYS	91406-0000	2
	8711 AIRPORT ROAD	REDDING	96002-9223	1
GENIE AIR CONDITIONING & HEATING, INC	15041 CALVERT ST.	VAN NUYS	91411	1
GEORGE T. HALL	1257 GOODRICH BLVD	LOS ANGELES	90022	1
	15915 ARMINTA ST	VAN NUYS	91406	1
	1605 GENE AUTRY WAY	ANAHEIM	95805	1
	4289 TAYLOR STREET	SAN DIEGO	92110	1
HOWARD INDUSTRIES	8855 WASHINGTON BLVD	CULVER CITY	90232-0000	6
INVENSYS CLIMATE CONTROLS, NORTH AMERICA	151 SOUTH PROMENADE AVENUE	CORONA	92879-0000	4
JOHNSTONE SUPPLY	1661 MARKET ST	CORONA	92880	1
JOHNSTONE SUPPLY #098	200 TALMADGE DRIVE	SANTA ROSA	95407	1
JOHNSTONE SUPPLY #140	1335 DAYTON ST. SUITE A	SALINAS	93901	1
JOHNSTONE SUPPLY #328	870 PIPER AVE	MERCED	95341	1

JOHNSTONE SUPPLY #329	1000 N. BURKE	VISALIA	93292	1
JOHNSTONE SUPPLY CO	1070 COMMERCIAL ST, STE 104	SAN JOSE	95112-1408	1
	13211 SPRING STREET	BALDWIN PARK	91706-2289	2
	1385 N. MAGNOLIA AVE	EL CAJON	92020-0000	1
	1445 SAN MATEO AVENUE	SOUTH SAN FRANCISCO	94080-0000	2
	2132 AVIATION DRIVE	UPLAND	91786-5720	2
	23211 DEL LAGO DRIVE	LAGUNA HILLS	92653-1307	1
	2331 COMMERCE AVE #E	CONCORD	94520-0000	1
	3015 S. KILSON DRIVE	SANTA ANA	92707-0000	1
	333 MARKET ST	OAKLAND	94607-0000	1
	42342 10TH ST WEST SUITE A	LANCASTER	93534	1
	4320 PACIFIC HWY	SAN DIEGO	92110	1
				1
	477 QUILLCO CT	SANTA ROSA	95407-0000	2
	5658 E. CLINTON AVE.	FRESNO	93727-0000	2
	900 S. ANDREASEN DR.	ESCONDIDO	92029-1914	1
JOHNSTONE SUPPLY OF LONE BEACH	2810 TEMPLE AVE.	LONG BEACH	90806-2213	1
JOHNSTONE SUPPLY OF REDDING	940 WALL STREET	REDDING	96002	1
JOHNSTONE SUPPLY UPLAND	2132 AVIATION DRIVE	UPLAND	91786-5720	1
JOHNSTONE SUPPLY-ANAHEIM	518 E BALL ROAD	ANAHEIM	92805-0000	1
JOHNSTONE-COMMERCE	8040 SLAUSON AVENUE	MONTEBELLO	90640	1
JOHNSTONE-SANTA BARBARA	220 WEST GUTIERREZ STREET	SANTA BARBARA	93101	1
JOHNSTONE-THOUSAND OAKS	2645 TOWNSGATE ROAD # 600	THOUSAND OAKS	91361	1
JOHNSTONE-VENTURA	5960 VALENTINE ROAD # 3	VENTURA	93003	1
Lennox Industries Inc.	1021 STRIKER AVENUE	SACRAMENTO	95835-0000	2
	1059 VINE STREET, SUITE 108	SACRAMENTO	95814-0321	2
	12775 RESERVOIR STREET	CHINO	91710-2943	2
	2500 E. FRANCIS STREET	ONTARIO	91761-0000	1
	3410 SAN FERNANDO ROAD, UNIT 5	LOS ANGELES	90065-0000	2
	7670 TRADE STREET, STE. A - D	SAN DIEGO	92121-0000	2

	4000 HAMNER AVE.	MIRA LOMA	91752	1
MSI HVAC	11700 INDUSTRY	FONTANA	92337	1
	2344 MEYERS AVE	ESCONDIDO	92029	1
	23456 SOUTH POINTE #B	LAGUNA HILLS	92653	1
NORTHAIRE SUPPLY CO INC	1359 OAKLAND ROAD	SAN JOSE	95112-0000	1
PACIFIC HEATING & COOLING SUPPLY, INC,	3720 LA CRUZ WAY	TEMPLETON	93465-0000	1
R.E. MICHEL COMPANY, INC	1922 FRIENDSHIP DRIVE	EL CAJON	92020-00	1
	14718 RAYMER ST. UNIT A	VAN NUYS	91405-1262	1
R.S.D.	3355 McMAUDE PL	SANTA ROSA	95407	1
RAHAC HTG & COOLING INC.	1326 BLOSSOM STREET	GLENDALE	91201	1
REFRIGERATION SUPPLIES DISTRIBUTOR	43300 BUSINESS PARK DR.	TEMECULA	92590	1
	43300 BUSINESS PARK DR. # A102	TEMECULA	92590	1
RSD	10170 CROYDON WAY SUITE 1	SACRAMENTO	95827-2104	3
	1050 COMMERCIAL STREET, #105	SAN JOSE	95112-0000	1
	110 EAST MAIN STREET	EL CENTRO	92243-2589	2
	1121 LONE PALM AVENUE, #A	MODESTO	95351-0000	2
	1201 MONTEREY PASS ROAD	MONTEREY PARK	91754-3616	1
	1376 STEALTH STREET	LIVERMORE	94551-0000	4
	14766 RAYMER STREET	VAN NUYS	91405-0000	1
	14901 RAYMER ST	VAN NUYS	91405-0000	1
	1670 INDUSTRIAL BLVD.	CHULA VISTA	91911-0000	2
	1721 LOGAN AVENUE	SAN DIEGO	92113-1006	2
	1833 EAST MAIN STREET	VISALIA	93292-6768	2
	1933 S VINEYARD AVE	ONTARIO	91761-0000	2
	2100 E. WILSHIRE AVE	SANTA ANA	92705-0000	1
	2100 WILSHIRE AVENUE, UNIT A	SANTA ANA	92705-0000	1
	21727 NORDHOFF STREET	CHATSWORTH	91311	2
	2208 EAST MCKINLEY AVENUE	FRESNO	93703-3005	2
	2350 LEXINGTON STREET	SACRAMENTO	95815-3216	2
	2601 ATLANTIC OCEAN DR.	LAKE FOREST	92630	1

	26021 ATLANTIC OCEAN DRIVE	LAKE FOREST	92630-0000	1
	285 LAWRENCE AVENUE	SOUTH SAN FRANCISCO	94080-6818	2
	2882 TEEPEE DRIVE	STOCKTON	95205-0000	3
	2890 E CORONADO ST	ANAHEIM	92806-2503	1
	2890 E. CORONADO ST.	ANAHEIM	92806-2503	1
	3355 MCMAUDE PLACE	SANTA ROSA	95407-0000	2
	4131 LATHAM STREET	RIVERSIDE	92501-0000	2
	436 HESTER STREET	SAN LEANDRO	94577-1024	2
	527 BRUNKEN AVENUE	SALINAS	93901-0000	2
	5910 BOWCROFT STREET	LOS ANGELES	90016-0000	2
	621 EAST 21ST STREET	BAKERSFIELD	93305-5109	2
	6391 ORANGETHORPE AVENUE	BUENA PARK	90620-0000	1
	640 COMMERCE DRIVE, #200	ROSEVILLE	95678-0000	2
	680 UNION AVE	POMONA	91766	1
			91768-0000	1
	702 WEST 190TH STREET	GARDENA	90248-0000	2
	715 SOUTH FLOWER STREET	BURBANK	91502-2014	1
	915 INDOSLAT AVE	REDDING	96001-0000	1
	915 INDUSTRIAL AVENUE, STE 101	REDDING	96002-0000	1
	2551 S. TOWNWELL DRIVE	CONCORD	94520-0000	2
	915 INDUSTRIAL ST	REDDING	96002-1369	1
	640 COMMERCE DRIVE	ROSEVILLE	95678-0000	2
RSD-48	702 W. 190TH STREET	GARDENA	90248-0000	1
RSD-MONTEREY PARK	1201 MONTEREY PASS ROAD	MONTEREY PARK	91754-3616	1
RSD-TOTAL CONTROL	221 PANORAMA DRIVE	BENICIA	94510-0000	2
SIGLER INC	20680 NORDHOFF ST	CHATSWORTH	91311	1
	2301 ARNOLD INDUSTRIAL WAY	CONCORD	94520	2
SIGLERS	17745 E. VALLEY BLVD.	CITY OF INDUSTRY	91744	1
	20680 NORDHOFF ST	CHATSWORTH	91311	1
SLAKEY BROTHERS	1001 OATES COURT	MODESTO	95352	1

	111 MADRONE	SANTA CRUZ	95060	1
	1190 WESTERN STREET	FAIRFIELD	94533	1
	1200 INDUSTRIAL STREET	REDDING	96002	1
	12277 LOMA RICA DRIVE SUITE E	GRASS VALLEY	95945	1
	2201 EAST BRUNDAGE LANE	BAKERSFIELD	93307	1
	2215 KAUSEN STE 1	ELK GROVE	95758	1
	2301 PARK AVENUE	СНІСО	95927	1
	2460 BATES AVENUE	CONCORD	94520	1
	2540 TEEPEE DRIVE	STOCKTON	95208	1
	26534 DANTI CT	HAYWARD	91520	1
	2845 DUKE COURT	SANTA ROSA	95407	2
	30 STEIN AM RHEIN CT STE F	REDWOOD CITY	94063	1
	3201 ORANGE GROVE AVENUE	NORTH HIGHLANDS	95660	1
	321 ORANGE AVENUE	SAND CITY	93955	1
	4333 NORTH EFFIE STREET	FRESNO	93755	1
	545 BOYD STREET	YUBA CITY	95992	1
	601 WORK STREET	SALINAS	93901	1
	863 SAVAKER AVE	SAN JOSE	95126-0000	1
	863 SAVAKER STREET	SAN JOSE	95126	2
	111 MADRANOE STREET	SANTA CRUZ	95060	1
SLAKEY BROTHERS/BAKERSFIELD	2201 EAST BRUNDAGE LANE	BAKERSFIELD	93307	1
SLAKEY BROTHERS/CHICO	2301 PARK AVENUE	СНІСО	95927	1
SLAKEY BROTHERS/ELK GROVE	2215 KAUSEN STE 1	ELD GROVE	95758	1
SLAKEY BROTHERS/FAIRFIELD	1190 WESTERN STREET	FAIRFIELD	94533	1
SLAKEY BROTHERS/FRESNO	4333 NORTH EFFIE STREET	FRESNO	93755	1
SLAKEY BROTHERS/GRASS VALLEY	12277 LOMA RICA DRIVE, STE E	GRASS VALLEY	94945	1
SLAKEY BROTHERS/JACKSON	1400 SOUTH HIGHWAY 49	JACKSON	95642	1
SLAKEY BROTHERS/MODESTO	1001 OATES COURT	MODESTO	95352	1
SLAKEY BROTHERS/NORTH HIGHLANDS	3201 ORANGE GROVE AVENUE	NORTH HIGHLANDS	95660	1
SLAKEY BROTHERS/REDDING	1200 INDUSTRIAL STREET	REDDING	96049	1

SLAKEY BROTHERS/REDWOOD CITY	30 STEIN AM RHEIN COURT STE F	REDWOOD CITY	94063	1
SLAKEY BROTHERS/S. SAN FRANCISCO	328 ROEBLING ROAD	S. SAN FRANCISCO	94080	1
SLAKEY BROTHERS/SALINAS	601 WORK STREET	SALINAS	93901	1
SLAKEY BROTHERS/SAN JOSE	863 SAVAKER STREET	SAN JOSE	95126	1
SLAKEY BROTHERS/SAND CITY	321 ORANGE AVENUE	SAND CITY	93955	1
SLAKEY BROTHERS/SANTA CRUZ	111 MADRONE	SANTA CRUZ	95060	1
SLAKEY BROTHERS/SANTA ROSA	2845 DUKE COURT	SANTA ROSA	95407-7844	1
SLAKEY BROTHERS/SONORA	19450 INDUSTRIAL DRIVE	SONORA	95370	1
SLAKEY BROTHERS/STOCKTON	2540 TEEPEE DRIVE	STOCKTON	95208	1
SLAKEY BROTHERS/YUBA CITY	545 BOYD STREET	YUBA CITY	95991	1
SOUTHERN CALIFORNIA AIR CON APPL	1000 N. JOHNSON AVE.	EL CAJON	92020	1
SPECIALTY AC	5250 EAST SECOND STREET	BENICIA	94510-0000	3
T & A SUPPLY, INC.	1045 NORTH 10TH STREET	SAN JOSE	95112	1
THRIFTY SUPPLY	8541 23RD AVE.	SACRAMENTO	95826	1
	8541 23RD AVENUE	SACRAMENTO	95826-0000	1
TOTALINE OF CALIFORNIA	1070 COMMERCIAL STREET, SUITE 106	SAN JOSE	95112	1
	1090 E. COOLEY AVENUE	SAN BERNARDINO	92408	2
	12819 TELEGRAPH RD.	SANTA FE SPRINGS	90670	2
	18791 RANCHO WAY, UNIT A	RANCHO DOMINGUEZ	90220	1
	20191 WINDROW DR. UNIT B	LAKE FOREST	92630	2
	205 S. PUENTE ST	BREA	92821	2
	2301 ARNOLD INDUSTRIAL WAY	CONCORD	94520	1
	2345 LOS ANGELES STREET	FRESNO	92721	2
	2425 AUTO PKWY SUITE 200	ESCONDIDO	92029	1
	2641 LINDSAY PRIVADO DR.	ONTARIO	91761	1
	41710 REAGAN WAY	MURRIETA	92562	2
	421 S. LOMBARD ST.	OXNARD	93030	2
	4517 STANDARD STREET	BAKERSFIELD	93308	2
	4863 SHAWLINE STREET	SAN DIEGO	92111	1
	615 W. GROVE AVE.	ORANGE	92865	2

	6450 SYCAMORE CANYON BLVD.	RIVERSIDE	92507	2
	6650 TOP GUN ST.	SAN DIEGO	92121	2
	7615 N. SAN FERNANDO RD.	BURBANK	91352	2
	78-305 DINAH SHORE, BLDG 1200	PALM DESERT	92211	2
	8615 23RD AVENUE	SACRAMENTO	95826	1
	99 SOUTHHILL DRIVE SUITE B	BRISBANE	94005	2
TRANE	5595 N GOLDEN STATE BLVD	FRESNO	93722	1
TRANE PARTS CENTER	4145 DEL MAR AVENUE	ROCKLIN	95677-0000	1
UNITED REFRIGERATION	1134 E. DOMINGUEZ STREET	CARSON	90746-3518	1
	1265 WEST MCCOY LANE, STE. C	SANTA MARIA	93455-1058	1
	1413 GRANITE LANE	MODESTO	95351-1121	1
	1736 JANELLI COURT	VISALIA	93292-6644	1
	1848 EAST GRIFFITH WAY	FRESNO	93726-4819	1
	1920 EAST MCFADDEN AVENUE	SANTA ANA	92705-4705	1
	2225 AUTO PARK WAY	ESCONDIDO	92029-1348	1
	230 EAST 21ST STREET	BAKERSFIELD	93305-5115	1
	2405 VERNA COURT	SAN LEANDRO	94577-4222	1
	2626 SOUTHPORT WAY, STE. G	NATIONAL CITY	91950-8752	1
	3120 PASEO MERCADO, STE. 101	OXNARD	93036-8916	1
	4060 EAST AIRPORT DRIVE	ONTARIO	91761-1566	2
	41573 CHERRY STREET	MURRIETA	92562-9193	1
	510 EAST RANCHO VISTA BLVD.	PALMDALE	93550-3005	1
	5345 THIRD STREET	IRWINDALE	91706-2085	1
	6150 VALLEY VIEW STREET	<b>BUENA PARK</b>	90620-1030	1
	625 LINCOLN AVENUE	SAN BERNADINO	92408-2230	1
	77-670 SPRINGFIELD LANE, STE #5A	PALM DESERT	92211-0474	1
	8835 COMPLEX DRIVE	SAN DIEGO	92123-1403	1
	904 COMMERCIAL STREET	SAN JOSE	95112-1435	1
	933 WASHINGTON STREET	SAN CARLOS	94070-5316	1
	134 NOPALITAS WAY	SANTA BARBARA	93103-3629	1

US AIR CONDITIONING DISTRIBUTORS	4770 RUFFNER STREET	SAN DIEGO	92111-1520	1
USACD	1002 INDUSTRY WAY	EL CENTRO	92243	1
	1238-A SIMPSON WAY	ESCONDIDO	92029-0000	1
	1250 NORTH MARSHALL AVENUE	EL CAJON	92020-0000	1
	1304 S, CLAUDINA STREET	ANAHEIM	92805-0000	1
	16900 CHESTNUT STREET	CITY OF INDUSTRY	91748	1
			91748-0000	-
	17615 CATALPA STREET	HESPERIA	92345-0000	
	1951 FAIRWAY DRIVE	SAN LEANDRO	94577-0000	1
	27470 COLT COURT	TEMECULA	92590-0000	1
	2751 TEMPLE AVE	SIGNAL HILL	90755-2210	
	3035 CROSSROADS DRIVE	REDDING	96003	
	3333 ORANGE GROVE	NORTH HIGHLANDS	95660-0000	
	495 MARQUITA AVENUE	Paso Robles	93446	
	720 WILLIAMS STREET	BAKERSFIELD	93305-0000	
	9250 OWENSMOUTH AVENUE	CHATSWORTH	91311-0000	
	2670 E. BYRD AVE	FRESNO	93706	
	8620 HAYDEN PL.	CULVER CITY	90232	
	3826 TEEPEE DRIVE SUITE 103	STOCKTON	95205	
WESTERN NEVADA SUPPLY	10990 INDUSTRIAL WAY	TRUCKEE	96161-0000	
	200 BELLA WAY	SUSANVILLE	96130-9166	
	515 SOUTH MAIN STREET	BISHOP	93514-0000	
RDS-BURBANK	715 SOUTH FLOWER STREET	BURBANK	91502-2014	:
RSD 25	7332 CONVOY COURT, STE A	SAN DIEGO	92111-1110	
RDS-SAN JOSE	1050 COMMERCIAL STREET, #105	SAN JOSE	95112-0000	
JOHNSTONE SUPPLY # 33	8639 TAMARACK AVE	SUN VALLEY	91352-2505	
R.E. MICHEL CO. INC. #381	1922 FRIENDSHIP DRIVE	EL CAJON	92020-0000	
RSD-22	915 INDUSTRIAL AVENUE, STE 101	REDDING	96002-0000	
UNITED REFRIGERATION # D5	3421 N. SAN FERNANDO RD. # E & F	LOS ANGELES	90065	
UNITED REFRIGERATION # P1	4248 ROSEVILLE ROAD	NORTH HIGHLANDS	95660-5710	

UNITED REFRIGERATION # C4	16606 Schoenborn St	North Hills	01242	
		Northrinis	91343	1
US AIRCONDITIONING DIST.	2100 CHICAGO AVENUE	RIVERSIDE	92507-0000	1
MOUNTAIN AIR	14441 SPURLOCK LANE	PINE GROVE	95665	1
AIR COLD SUPPLY # 1057	26470 SUMMIT CIRCLE	SANTA CLARITA	91350-2991	1
RUSSELL SIGLER INC.	17745 E. VALLEY BLVD.	CITY OF INDUSTRY	91744	1
	2425 AUTO PKWY SUITE 200	ESCONDIDO	92029	1
	19801 RANCHO WAY UNIT A	COMPTON	90220	1
SIGLER-ONTARIO	2641 LINDSAY PRIVADO DR.	ONTARIO	91761	1
RUSSELL SIGLER	4863 SHAWLINE STREET	SAN DIEGO	92111	1
SIGLER	1070 COMMERCIAL STREET, SUITE 106	SAN JOSE	95112	1
GOODMAN DISTRIBUTION, INC.	1070 COMMERCIAL STREET STE 103	SAN JOSE	95112	1
	1900 Compton Ave Suite 102	CORONA	92881	1
	315 Cloverleaf Drive	BALDWIN PARK	91706	1
	525 Park Avenue Suite A	San Fernando	91340	1
	3562 Ruffin Road	SAN DIEGO	92123	1
	1225 N. Kraemer Blvd.	ANAHEIM	92806	1
	3648 Industry Avenue	LAKEWOOD	90712	1
	1972 Essex Ct	Redlands	92373	1
	30720 Gunther Street	Palm Springs	92276	1
	300 N. Graves Avenue, Unit C	OXNARD	93030	1
	15024 Anacapa Road	VICTORVILLE	92392	1
	41670 Reagan Way	MURRIETA	92562	1
	40222a LaQuinta Lane, Suite 101	PALMDALE	93551	1
	3633 Lenawee Ave. Ste 180	LOS ANGELES	90016	1
	3334 San Fernando Rd #102	LOS ANGELES	90065	1
	9621 Oates Dr	SACRAMENTO	95827	1
	4020 Nelson Ave. Suite 100	CONCORD	94520	1
	2601 Teepee Dr.	STOCKTON	95205	1
	8825 WASHINGTON BLVD. STE 400	ROSEVILLE	95678-5935	1
	2364 W Winton Ave	HAYWARD	94545	1

	1070 Commercial Street, Suite 103	SAN JOSE	95112	1
	840 N. 10th Street, Suite J	SACRAMENTO	95811	1
	2823 Gibson Street	BAKERSFIELD	93308	1
	2620 East Byrd Avenue	FRESNO	93706	1
	1101 Oates Court Ste 100	MODESTO	95358	1
	1150 McCullom Street	EL CENTRO	92243	1
GOODMAN DIST. # 706	5160 RICHTON ST. "A"	MONTCLAIR	91763	1
STANDARD SUPPLY USA	1820 "S" STREET	SACRAMENTO	95811	2
COAST APPLIANCE PARTS	1404 29TH STREET	BAKERSFIELD	93301-0000	1
	6909 SOUTH WESTERN AVENUE	LOS ANGELES	90047-0000	1
	2606 LEE AVENUE	SOUTH EL MONTE	91733-0000	1
	948 COLTON AVENUE	COLTON	92324-0000	1
	4408 TWAIN AVENUE	SAN DIEGO	92120-0000	1
	9515 KESTER AVENUE	VAN NUYS	91411-0000	1
	3260 EAST MCKINLEY	FRESNO	93703-0000	1
	1702 SOUTH LYON STREET	SANTA ANA	92705-0000	1
	312 EAST TULARE STREET	VISALIA	93277-0000	1
	6250 CHERRY AVENUE	LONG BEACH	90805-0000	1
	15700 SOUTH BROADWAY	GARDENA	90248-0000	1
	12503 VENICE BLVD.	CULVER CITY	90066-0000	1
GLOBAL HVAC	900 SPRECKLES AVENUE	MANTECA	95336	2
Lennox Parts Plus	299 GODDARD	IRVINE	92618	1
CATHEDRAL CITY #7	68713 PEREZ RD. BLDG. B-7	CATHEDRAL CITY	92234	1
GOODMAN DISTRIBUTION, INC #764	18085 EUCLID STREET	FOUNTAIN VALLEY	92708	1
SO. CAL A/C SUPPLY CO. INC	1000 NORTH JOHNSON AVENUE	EL CAJON	92020	1
GOODMAN DISTRIBUTION INC. # 768	16300 STAGG STREET	VAN NUYS	91406	1
HEATING & COOLING LLC #811	3970 HOME AVENUE	SAN DIEGO	92105	1
HEATING & COOLING LLC #813	629 ALPINE WAY	ESCONDID0	92029	1
HEATING & COOLING LLC #815	2350 MULBERRY STREET	RIVERSIDE	92501	1
HEATING & COOLING LLC #812	11661 RIVERSIDE DRIVE STE. 185	LAKESIDE	92040	1

HEATING & COOLING LLC #817	72110 CORPORATE WAY	THOUSAND PALMS	92276	1
HEATING & COOLING LLC #831	6510 SIERRA COURT	DUBLIN	94568	1
HEATING & COOLING LLC #832	5357 EAST HOME AVENUE	FRESNO	93727	1
HEATING & COOLING LLC #834	301 S. 9TH STREET-BLDG. C	MODESTO	95351	1
HEATING & COOLING LLC #833	3324 LANDCO DRIVE	BAKERSFIELD	93308	1
HEATING & COOLING LLC #835	7321 ROSEVILLE RD., SUITE 1	SACRAMENTO	95842	1
HEATING & COOLING LLC #821	685 N. POPLAR STREET	ORANGE	92868	1
HEATING & COOLING LLC #822	910 CANAL PLACE	CITY OF INDUSTRY	91746	1
HEATING & COOLING LLC #823	2650 N. INDUSTRY DRIVE	LAKEWOOD	90712	1
HEATING & COOLING LLC #824	14742 RAYMER STREET	VAN NUYS	91405	1
HEATING & COOLING LLC #826	320 LAMBERT STREET #8	OXNARD	93036	1
HEATING & COOLING LLC #825	9714 DEERING AVENUE	CHATSWORTH	91311	1
CFM EQUIPMENT	1744 SOUTH PEARL ST.	FRESNO	93721	1
BAKER DISTRIBUTING COMPANY #982	929 SEABOARD COURT	UPLAND	91786	1
LENNOX	30575 HILL ST.	THOUSAND PALMS	92276	1
ARCTIC SUPPLY	213 CIVIC CENTER DRIVE	NATIONAL CITY	91950	1
INDIO COOLING & HEATING SUPPLY	45-100 GOLF CENTER PARKWAY SUITE C	INDIO	92201	1
J W WOOD CO., INC/ALL AIR SUPPLY	224 MEYERS STREET	СНІСО	95928	1
	3676 OLD HWY 44 DRIVE	REDDING	96004	1
TRANE PARTS - SOUTH SACRAMENTO	5440 FLORIN PERKINS RD	SACRAMENTO	95826	1
TRANE - LONG BEACH 549	1930 E CARSON ST #101	LONG BEACH	90810	1
TRANE - TUSTIN 544	1451 EDINGER AVE STE E	TUSTIN	92780	1
INGERSOLL RAND / TRANE	3565 CORPORATE CT	SAN DIEGO	92123	1
Trane INDUSTRY SITE 547	17760 ROWLAND ST.	CITY OF INDUSTRY	91748	1
MSI HVAC 08	75220 MERLE DR.	PALM DESERT	92211	1
MSI HVAC 01	11700 INDUSTRY AVE.	FONTANA	92337	1
Trane RIVERSIDE	2222 KANSAS AVE. SUITE C	RIVERSIDE	92507	1
Trane COMPANY GLENDALE	3631 SAN FERNANDO ROAD	GLENDALE	91204	1

## APPENDIX G: Returns by location

					Grand
Bin Number	Customer Name	City	Zip	Data	Total
			96002-		
M10992	GEARY PACIFIC SUPPLY	REDDING	9223	Sum of Total Stats	30
				Sum of Total lbs	
				mercury	0.3596
			95112-		
M11059	FIX AIR AUTHORIZED Trane PARTS	SAN JOSE	0000	Sum of Total Stats	45
				Sum of Total lbs	
				mercury	0.5828
			90232-		
M11070	HOWARD INDUSTRIES	CULVER CITY	0000	Sum of Total Stats	115
				Sum of Total lbs	
				mercury	1.7732
			90232-		
M11071	HOWARD INDUSTRIES	CULVER CITY	0000	Sum of Total Stats	66
				Sum of Total lbs	
				mercury	0.8308
			90232-		
M11072	HOWARD INDUSTRIES	CULVER CITY	0000	Sum of Total Stats	104
				Sum of Total lbs	
				mercury	1.4322
			91786-		
M11150	JOHNSTONE SUPPLY CO	UPLAND	5720	Sum of Total Stats	83
				Sum of Total lbs	
				mercury	0.8742
			91754-		
M11262	RSD-MONTEREY PARK	MONTEREY PARK	3616	Sum of Total Stats	52
				Sum of Total lbs	
				mercury	0.6634
M11263	RSD	MONTEREY PARK	91754-	Sum of Total Stats	25

			3616		
				Sum of Total lbs	
				mercury	0.31
			93703-		
M11273	RSD	FRESNO	3005	Sum of Total Stats	74
				Sum of Total lbs	
				mercury	1.3268
M11274	RSD	ANAHEIM	92806		76
				Sum of Total lbs	
				mercury	1.1966
			92806-		
			2503	Sum of Total Stats	147
				Sum of Total lbs	0.544
			02000	mercury	2.511
N41127E			92806-	Current Total Ctata	C1
M11275	RSD	ANAHEIM	1760	Sum of Total Stats Sum of Total Ibs	61
				mercury	1.1842
			92806-	mercury	1.1042
			2503	Sum of Total Stats	126
			2303	Sum of Total lbs	120
				mercury	1.8662
			94577-		
M11278	RSD	SAN LEANDRO	1024	Sum of Total Stats	102
				Sum of Total lbs	
				mercury	1.7794
			94577-		
M11279	RSD	SAN LEANDRO	1024	Sum of Total Stats	63
				Sum of Total lbs	
				mercury	1.1408
			95112-		
M11299	RSD	SAN JOSE	0000	Sum of Total Stats	43
				Sum of Total lbs	
				mercury	0.806

	RDS-SAN JOSE	SAN JOSE	95112- 0000	Sum of Total Stats	52
				Sum of Total lbs mercury	0.8742
			94520-	/	
M11302	RSD	CONCORD	0000	Sum of Total Stats Sum of Total Ibs	73
				mercury	1.55
M11303	RSD	CONCORD	94520- 0000	Sum of Total Stats Sum of Total Ibs	121
				mercury	2.356
	RSD CONCORD	CONCORD	94520- 0000	Sum of Total Stats	51
				Sum of Total lbs mercury	0.7688
			91405-		
M11305	RSD	VAN NUYS	0000	Sum of Total Stats Sum of Total Ibs	166
				mercury	1.86
M11312	RSD	POMONA	91768- 0000	Sum of Total Stats Sum of Total Ibs	108
				mercury	1.1656
M11313	RSD	POMONA	91766	Sum of Total Stats Sum of Total Ibs	109
				mercury	1.7794
M11315	RSD	GARDENA	90248	Sum of Total Stats Sum of Total Ibs	41
				mercury	0.713
M11318	RSD	SANTA ANA	92705- 0000	Sum of Total Stats Sum of Total Ibs	78
				mercury	1.302

M11321	RSD	SAN JOSE	95112- 0000	Sum of Total Stats	212
				Sum of Total lbs mercury	3.596
M11719	RSD	ONTARIO	91761- 0000	Sum of Total Stats Sum of Total Ibs	45
M11720	RSD	ONTARIO	91761- 0000	Sum of Total Stats Sum of Total Ibs mercury	0.8432
M11944	JOHNSTONE SUPPLY-ANAHEIM	ANAHEIM	92805- 0000	Sum of Total Stats Sum of Total Ibs mercury	239
M11945	JOHNSTONE SUPPLY CO	ESCONDIDO	92029- 0000	Sum of Total Stats Sum of Total Ibs mercury	166
			92029- 1914	Sum of Total Stats Sum of Total Ibs mercury	146 2.1886
M12427	JOHNSTONE SUPPLY CO	SAN JOSE	95112- 1408	Sum of Total Stats Sum of Total Ibs mercury	107
M12428	JOHNSTONE SUPPLY CO	OAKLAND	94607- 0000	Sum of Total Stats Sum of Total Ibs mercury	39 0.372
M12430	UNITED REFRIGERATION	BUENA PARK	90620- 1030	Sum of Total Stats	181

				Sum of Total lbs	
				mercury	2.5916
M12445	JOHNSTONE SUPPLY # 33	SUN VALLEY	91352- 0000	Sum of Total Stats	183
				Sum of Total lbs mercury	1.7422
			91352-	,	
			2505	Sum of Total Stats Sum of Total Ibs	42
				mercury	0.5518
			91352-	,	
	JOHNSTONE SUPPLY CO	SUN VALLEY	0000	Sum of Total Stats Sum of Total Ibs	185
				mercury	1.6554
			93727-		
M12494	JOHNSTONE SUPPLY CO	FRESNO	0000	Sum of Total Stats	43
				Sum of Total lbs mercury	0.6572
M12584	UNITED REFRIGERATION	LOS ANGELES	90065	Sum of Total Stats	38
				Sum of Total lbs mercury	0.4464
	UNITED REFRIGERATION # D5	LOS ANGELES	90065		50
				Sum of Total lbs	
				mercury	0.6138
			92020-		
M12664	R.E. MICHEL CO. INC. #381	EL CAJON	0000	Sum of Total Stats	44
				Sum of Total lbs	
				mercury	0.5952
			92805-		
M13148	BURKE ENGINEERING COMPANY	ANAHEIM	0000	Sum of Total Stats	46
				Sum of Total lbs mercury	0.6386
			91406-		0.0000
M13156	BURKE ENGINEERING COMPANY	VAN NUYS	0000	Sum of Total Stats	33

				Sum of Total lbs mercury	0.3162
M13158	BURKE ENGINEERING COMPANY	NORTH HIGHLANDS	95660	Sum of Total Stats Sum of Total Ibs	18
				mercury	0.1798
M13159	BURKE ENGINEERING COMPANY	RIVERSIDE	92507	Sum of Total Stats Sum of Total Ibs	228
				mercury	2.0336
M13160	BURKE ENGINEERING COMPANY	LONG BEACH	90805- 0000	Sum of Total Stats Sum of Total Ibs	36
				mercury	0.62
M13163	BURKE ENGINEERING COMPANY	SAN JOSE	95112	Sum of Total Stats Sum of Total Ibs	47
				mercury	0.558
M13698	CITY OF FREMONT PHHWCF	FREMONT	94538	Sum of Total Stats Sum of Total Ibs	48
				mercury	0.4278
			94551-		
M13747	RSD	LIVERMORE	0000	Sum of Total Stats Sum of Total Ibs	29
				mercury	0.4154
M13749	RSD	LIVERMORE	94551- 0000	Sum of Total Stats Sum of Total Ibs	77
				mercury	1.147
			92408-		
M14118	SAN BERNADINO COUNTY HHW	SAN BERNADINO	0000	Sum of Total Stats Sum of Total Ibs	76
				mercury	0.775
M14178	MSI HVAC	ESCONDIDO	92029	Sum of Total Stats Sum of Total Ibs	75
				mercury	1.6678

M14180	MSI HVAC	LAGUNA HILLS	92653	Sum of Total Stats	145
				Sum of Total lbs	
				mercury	1.55
M14194	A-1 GUARANTEED	VALLEJO	94589	Sum of Total Stats	103
				Sum of Total lbs	
				mercury	2.3312
			93103-		
M14380	UNITED REFRIGERATION	SANTA BARBARA	3629	Sum of Total Stats	90
				Sum of Total lbs	
				mercury	1.3888
			94089-		
M14461	BAY COUNTIES WASTE SERVICES	SUNNYVALE	0000	Sum of Total Stats	15
				Sum of Total lbs	
				mercury	0.1054
			92653-		
M14469	JOHNSTONE SUPPLY	LAGUNA HILLS	1307	Sum of Total Stats	47
				Sum of Total lbs	
				mercury	0.4588
			92653-		
	JOHNSTONE SUPPLY CO	LAGUNA HILLS	1307	Sum of Total Stats	47
				Sum of Total lbs	
				mercury	0.4402
			92805-		
M14495	USACD	ANAHEIM	0000	Sum of Total Stats	191
				Sum of Total lbs	
				mercury	2.9264
			93305-	,	
M14496	USACD	BAKERSFIELD	0000	Sum of Total Stats	8
				Sum of Total lbs	
				mercury	0.0806
M14497	USACD	CHATSWORTH	91311	Sum of Total Stats	60
,				Sum of Total lbs	
				mercury	0.682
			91311-	Sum of Total Stats	607
		I	21211-		007

			0000		
				Sum of Total lbs	
				mercury	6.8634
			92020-		
M14498	USACD	EL CAJON	0000	Sum of Total Stats	96
				Sum of Total lbs	
				mercury	1.3454
N414400			91748-	Curra of Total Chata	4077
M14499	USACD	CITY OF INDUSTRY	0000	Sum of Total Stats	1377
				Sum of Total lbs	18.1722
			92507-	mercury	10.1722
M14500	USACD	RIVERSIDE	0000	Sum of Total Stats	176
10114500			0000	Sum of Total Ibs	1/0
				mercury	1.7918
			92507-		
	US AIRCONDITIONING DIST.	RIVERSIDE	0000	Sum of Total Stats	90
				Sum of Total lbs	
				mercury	0.9858
			92111-		
M14501	US AIR CONDITIONING DISTRIBUTORS	SAN DIEGO	1520	Sum of Total Stats	41
				Sum of Total lbs	
				mercury	0.5208
			92111-		
	USACD	SAN DIEGO	0000	Sum of Total Stats	95
				Sum of Total lbs	1.5748
			92111-	mercury	1.5748
			1520	Sum of Total Stats	115
			1520	Sum of Total Ibs	115
				mercury	1.9344
			92111-	,	
	US AIRCONDITIONING DIST.	SAN DIEGO	1520	Sum of Total Stats	184
				Sum of Total lbs	2.9636

				mercury	
			90755-		
M14502	USACD	SIGNAL HILL	2210	Sum of Total Stats	380
				Sum of Total lbs	
				mercury	5.2266
			95660-		
M14503	USACD	NORTH HIGHLANDS	0000	Sum of Total Stats	35
				Sum of Total lbs	
				mercury	0.4402
			94577-		
M14504	USACD	SAN LEANDRO	0000	Sum of Total Stats	125
				Sum of Total lbs	
				mercury	1.0168
M14522	GOODCENTS	MANTECA	95336	Sum of Total Stats	96
				Sum of Total lbs	
				mercury	1.085
M14523	GOODCENTS	MANTECA	95336	Sum of Total Stats	83
				Sum of Total lbs	
				mercury	0.9982
			95336-		
			0000	Sum of Total Stats	46
				Sum of Total lbs	
				mercury	0.4588
			94103-		
M14530	AMERICAN REFRIGERATION SUPPLIES INC.	SAN FRANCISCO	0000	Sum of Total Stats	76
				Sum of Total lbs	
				mercury	1.1098
			92408-		
M14538	SAN BERNADINO COUNTY HHW	SAN BERNADINO	0000	Sum of Total Stats	66
				Sum of Total lbs	
				mercury	0.5146
			95126-		
M14544	SLAKEY BROTHERS	SAN JOSE	0000	Sum of Total Stats	35
				Sum of Total lbs	0.2914

				mercury	
M14545	USACD	ESCONDIDO	92029- 0000	Sum of Total Stats Sum of Total Ibs	108
				mercury	1.55
M14572	USACD	REDDING	96003	Sum of Total Stats Sum of Total Ibs	25
				mercury	0.2852
M14582	MOUNTAIN AIR	PINE GROVE	95665	Sum of Total Stats Sum of Total Ibs	47
				mercury	0.5952
M14593	SLAKEY BROTHERS	SAN JOSE	95126	Sum of Total Stats Sum of Total Ibs	101
				mercury	1.4818
		SOUTH SAN			
		FRANCISCO	94080	Sum of Total Stats	32
				Sum of Total lbs mercury	0.3472
M14600	AIR COLD-A FERGUSON ENTERPRISE	NEWBURY PARK	91320		207
				Sum of Total lbs	
				mercury	2.0274
M14602	AIR COLD-A FERGUSON ENTERPRISE	SAN GABRIEL	91776	Sum of Total Stats	243
				Sum of Total lbs	
				mercury	2.3312
			93401-		
M14607	AIR COLD-A FERGUSON ENTERPRISE	SAN LUIS OBISPO	7316	Sum of Total Stats	39
				Sum of Total lbs	
				mercury	0.3286
			92345-		
M14645	USACD	HESPERIA	0000	Sum of Total Stats	58
				Sum of Total lbs	1.5872
N4146E0			00755	mercury	
M14659	ALLIED REFRIGERATION	SIGNAL HILL	90755-	Sum of Total Stats	73

			0000		
				Sum of Total lbs	
				mercury	1.0106
			92780-		
M14661	ALLIED REFRIGERATION	TUSTIN	0000	Sum of Total Stats	37
				Sum of Total lbs	
				mercury	0.6386
			91767-		
M14664	ALLIED REFRIGERATION	POMONA	5840	Sum of Total Stats	130
				Sum of Total lbs	
			0.5.1.1.0	mercury	2.108
		CAN LOSS	95112-		0.0
M14666	ALLIED REFRIGERATION	SAN JOSE	0000	Sum of Total Stats	86
				Sum of Total lbs	1.705
			91406-	mercury	1.705
M14668	ALLIED REFRIGERATION	VAN NUYS	0000	Sum of Total Stats	37
10114000	ALLIED REPRIGERATION	VAN NOTS	0000	Sum of Total lbs	57
				mercury	0.3782
			92590-	increary	0.3702
M14679	USACD	TEMECULA	0000	Sum of Total Stats	60
				Sum of Total lbs	
				mercury	1.0168
M14781	TOTALINE OF CALIFORNIA	ORANGE	92865		33
				Sum of Total lbs	
				mercury	1.9158
M14799	SIGLER	SAN JOSE	95112	-	42
				Sum of Total lbs	
				mercury	0.527
M14918	SLAKEY BROTHERS	GRASS VALLEY	95945	-	30
				Sum of Total lbs	
				mercury	0.3596
M14952	SLAKEY BROTHERS/SAN JOSE	SAN JOSE	95126	Sum of Total Stats	47

				Sum of Total lbs mercury	0.6076
M14954	SLAKEY BROTHERS/SANTA ROSA	SANTA ROSA	95407- 7844	Sum of Total Stats Sum of Total Ibs mercury	0.3534
M15004	GOODCENTS	MANTECA	95336	-	3.4782
M15005	GOODCENTS	MANTECA	95336		219
M15006	GOODCENTS	MANTECA	95336	Sum of Total Stats Sum of Total Ibs mercury	13
M15007	GOODCENTS	MANTECA	95336		3.205
M15065	CITY OF SAN DIEGO, MIRAMAR HHWCF	SAN DIEGO	92111- 0000	Sum of Total Stats Sum of Total Ibs mercury	0.564
M15068	JOHNSTONE SUPPLY UPLAND	UPLAND	91786- 5720	Sum of Total Stats Sum of Total Ibs mercury	10
M15074	USACD	EL CENTRO	92243		13
M15124	RSD	CHATSWORTH	91311	-	1.357
M15143	JOHNSTONE SUPPLY OF LONE BEACH	LONG BEACH	90806-	Sum of Total Stats	6

			2213		
				Sum of Total lbs	
				mercury	0.7874
M15462	RAHAC HTG & COOLING INC.	GLENDALE	91201		13
				Sum of Total lbs	
				mercury	0.1364
M15645	USACD	CITY OF INDUSTRY	91748		1265
				Sum of Total lbs	
				mercury	18.7302
M13164	BURKE ENGINEERING COMPANY	SAN JOSE	95112		40
				Sum of Total lbs	
			01700	mercury	0.7068
			91733-	Current State	62
		EL MONTE	1799	Sum of Total Stats Sum of Total Ibs	63
				mercury	0.6138
M15034	THRIFTY SUPPLY	SACRAMENTO	95826		30
10113034		JACKAWENTO	93820	Sum of Total lbs	50
				mercury	0.2728
M13153	BURKE ENGINEERING COMPANY	SAN DIEGO	92111		30
		0, 11 0 12 0 0	52111	Sum of Total lbs	
				mercury	0.372
			92111-		
			0000	Sum of Total Stats	32
				Sum of Total lbs	
				mercury	0.4216
			91350-		
M14601	AIR COLD SUPPLY # 1057	SANTA CLARITA	2991	Sum of Total Stats	57
				Sum of Total lbs	
			05027	mercury	0.5952
N410700			95827-	Sum of Total State	70
M12703	RSD	SACRAMENTO	2104	Sum of Total Stats	70
				Sum of Total lbs	1.2524

				mercury	
M11268	RSD	RIVERSIDE	92501- 0000	Sum of Total Stats Sum of Total Ibs mercury	50 0.6634
M14919	NEVADA COUNTY H.H.W. FACILITY	GRASS VALLEY	95949	Sum of Total Stats Sum of Total Ibs mercury	43 0.4588
M14922	NEVADA COUNTY H.H.W. FACILITY	GRASS VALLEY	95949	Sum of Total Stats Sum of Total Ibs mercury	0.6324
M14614	AIR COLD-A FERGUSON ENTERPRISE	CULVER CITY	90230		48 0.4402
M15057	WESTERN NEVADA SUPPLY	TRUCKEE	96161- 0000	Sum of Total Stats Sum of Total Ibs mercury	51
M14947	SLAKEY BROTHERS/NORTH HIGHLANDS	NORTH HIGHLANDS	95660		51 0.4712
M14798	TOTALINE OF CALIFORNIA	SAN JOSE	95112		20 0.217
M14795	TOTALINE OF CALIFORNIA	SAN DIEGO	92111		40 0.5394
M15668	USACD	PASO ROBLES	93446		62 0.6758
M13135	GEARY PACIFIC SUPPLY	RIVERSIDE	92507- 0000	Sum of Total Stats Sum of Total Ibs	39 0.3224

				mercury	
			92507-		
M14510	GEARY PACIFIC SUPPLY	RIVERSIDE	0000	Sum of Total Stats	39
				Sum of Total lbs	
				mercury	0.3534
M14567	JOHNSTONE SUPPLY #140	SALINAS	93901	Sum of Total Stats	53
				Sum of Total lbs	
				mercury	0.7192
			91201-		
M15600	RAHAC HTG & COOLING INC.	GLENDALE	0000	Sum of Total Stats	38
				Sum of Total lbs	
				mercury	0.2852
M14766	SIGLERS	CITY OF INDUSTRY	91744	Sum of Total Stats	15
				Sum of Total lbs	
				mercury	0.2046
M14585	SLAKEY BROTHERS	REDDING	96002	Sum of Total Stats	46
				Sum of Total lbs	
				mercury	0.465
			90248-		
M10125	RSD-48	GARDENA	0000	Sum of Total Stats	85
				Sum of Total lbs	
				mercury	1.4012
			90620-		
M11316	RSD	BUENA PARK	0000	Sum of Total Stats	133
				Sum of Total lbs	
				mercury	2.1576
M14592	SLAKEY BROTHERS	SANTA CRUZ	95060	Sum of Total Stats	56
				Sum of Total lbs	
				mercury	0.4154
M11947	JOHNSTONE SUPPLY CO	SAN DIEGO	92110	Sum of Total Stats	129
				Sum of Total lbs	
				mercury	1.674
			92110-	Sum of Total Stats	28

			0000		
				Sum of Total lbs	
				mercury	0.4526
M12669	R.E. MICHEL COMPANY, INC	EL CAJON	92020-00	Sum of Total Stats	95
				Sum of Total lbs	
				mercury	1.3764
			94520-		
M12429	JOHNSTONE SUPPLY CO	CONCORD	0000	Sum of Total Stats	58
				Sum of Total lbs	
				mercury	0.6324
			90232-		
M11074	HOWARD INDUSTRIES	CULVER CITY	0000	Sum of Total Stats	103
				Sum of Total lbs	
				mercury	2.6474
		6 A.N. 1065	95112-		10
M12704	BURKE ENGINEERING COMPANY	SAN JOSE	0000	Sum of Total Stats	48
				Sum of Total lbs	0.5332
			94551-	mercury	0.5332
M13748	RSD	LIVERMORE	0000	Sum of Total Stats	50
10113740		LIVENIVIONE	0000	Sum of Total lbs	50
				mercury	1.0478
M14917	ALAMEDA COUNTY HHW	HAYWARD	94545		1.0470
10114917		TATWAND	54545	Sum of Total lbs	15
				mercury	0.2542
M13475	CLEAN HARBORS EVS	PETALUMA	94952	•	66
10113473			54552	Sum of Total Ibs	00
				mercury	0.589
M12864	COUNTY OF TUOLUMNE	SONORA	95370		7
1112001			55576	Sum of Total Ibs	
				mercury	0.062
M14789	TOTALINE OF CALIFORNIA	RIVERSIDE	92507	•	13
			32307	Sum of Total lbs	0.1612
		l	I		0.1012

				mercury	
M12887	RSD-22	REDDING	96002- 0000	Sum of Total Stats Sum of Total Ibs mercury	44 0.7812
M14531	AMERICAN REFRIGERATION SUPPLIES INC.	OAKLAND	94607- 0000	Sum of Total Stats Sum of Total Ibs mercury	18
M16044	Baker Distributing Co.	СНІСО	95928	Sum of Total Stats Sum of Total Ibs mercury	77 0.8618
M14779	SIGLER-ONTARIO	ONTARIO	91761		15 0.1054
M16454	RSD	ROSEVILLE	95678- 0000	Sum of Total Stats Sum of Total Ibs mercury	0.9982
M16453	RSD	ROSEVILLE	95678- 0000	Sum of Total Stats Sum of Total Ibs mercury	132 2.3002
M11281	RDS-BURBANK	BURBANK	91502- 2014	Sum of Total Stats Sum of Total Ibs mercury	31
M11410	LENNOX INDUSTRIES INC.	СНІМО	91710- 2943	Sum of Total Stats Sum of Total Ibs mercury	42
M13339	LENNOX INDUSTRIES INC.	ONTARIO	91761- 0000	Sum of Total Stats Sum of Total Ibs	36 0.4588

				mercury	
		MIRA LOMA	91752	Sum of Total Stats Sum of Total Ibs	19
				mercury	0.2356
M15872	GOODMAN DISTRIBUTION, INC.	Montclair	91763	Sum of Total Stats Sum of Total Ibs	23
				mercury	0.3782
	GOODMAN DIST. # 706	Montclair	91763	Sum of Total Stats Sum of Total Ibs	29
				mercury	0.2666
M14374	UNITED REFRIGERATION	SAN BERNADINO	92408- 2230	Sum of Total Stats Sum of Total Ibs	51
				mercury	0.6882
M13146	BURKE ENGINEERING COMPANY	EL MONTE	91733- 1799	Sum of Total Stats Sum of Total Ibs	53
				mercury	0.6386
M14382	UNITED REFRIGERATION # C4	North Hills	91343	Sum of Total Stats Sum of Total Ibs	41
				mercury	0.403
M16705	USACD	CITY OF INDUSTRY	91748	Sum of Total lbs	133
				mercury	1.5004
M16706	USACD	CITY OF INDUSTRY	91748	Sum of Total Stats Sum of Total Ibs	79
				mercury	0.9424
M16704	USACD	CITY OF INDUSTRY	91748	Sum of Total Stats Sum of Total Ibs	74
				mercury	0.9362
M16703	USACD	CITY OF INDUSTRY	91748	Sum of Total lbs	109
				mercury	1.4136

M16702	USACD	CITY OF INDUSTRY	91748	Sum of Total Stats Sum of Total Ibs	69
				mercury	1.0106
		CULVER CITY	90232		41
				mercury	2.1266
M16700	USACD	CITY OF INDUSTRY	91748	Sum of Total Stats Sum of Total Ibs	147
				mercury	1.984
M16701	USACD	CITY OF INDUSTRY	91748	Sum of Total Stats Sum of Total Ibs	80
				mercury	0.992
	CATHEDRAL CITY #7	CATHEDRAL CITY	92234	Sum of Total Stats Sum of Total Ibs	85
				mercury	3.7138
M14958	SLAKEY BROTHERS/YUBA CITY	YUBA CITY	95991	Sum of Total Stats Sum of Total Ibs	33
				mercury	0.3162
M14915	ALAMEDA COUNTY HHW	HAYWARD	94545	Sum of Total Stats Sum of Total Ibs	41
				mercury	0.3348
M16234	USACD	FRESNO	93706	Sum of Total Stats Sum of Total Ibs	47
				mercury	0.434
M14913	ALAMEDA COUNTY HHW	OAKLAND	94602	Sum of Total Stats Sum of Total Ibs	44
				mercury	0.403
M14794	RUSSELL SIGLER	SAN DIEGO	92111	Sum of Total Stats Sum of Total Ibs	53
				mercury	0.6076
			94510-		
M14162	SPECIALTY AC	BENICIA	0000	Sum of Total Stats	14
				Sum of Total lbs	0.2728

				mercury	
M14634	R.E. MICHEL COMPANY, INC	VAN NUYS	91406	Sum of Total Stats	33
				Sum of Total lbs	
				mercury	0.3472
			91405-		
			1262	Sum of Total Stats	17
				Sum of Total lbs	
				mercury	0.1736
			91706-		
M11149	JOHNSTONE SUPPLY CO	BALDWIN PARK	2289	Sum of Total Stats	65
				Sum of Total lbs	
				mercury	0.6076
M14787	RUSSELL SIGLER INC.	COMPTON	90220	Sum of Total Stats	30
				Sum of Total lbs	
				mercury	0.3286
M12817	MCCLELLAND Air CONDITIONING	CHICO	95973	Sum of Total Stats	23
				Sum of Total lbs	
				mercury	0.31
M14767	RUSSELL SIGLER INC.	CITY OF INDUSTRY	91744	Sum of Total Stats	4
				Sum of Total Ibs	
				mercury	0.062
			95838-	,	
M14518	CFM EQUIPMENT DIST.	SACRAMENTO	0000	Sum of Total Stats	22
				Sum of Total lbs	
				mercury	0.217
			92562-	,	
M14366	UNITED REFRIGERATION	MURRIETA	9193	Sum of Total Stats	11
				Sum of Total lbs	
				mercury	0.1426
			90232-		1
M11075	HOWARD INDUSTRIES	CULVER CITY	0000	Sum of Total Stats	14
				Sum of Total lbs	
				mercury	0.217

M14770	RUSSELL SIGLER INC.	ESCONDIDO	92029	Sum of Total Stats Sum of Total Ibs	15
				mercury	0.248
M14583	SLAKEY BROTHERS	MODESTO	95352	Sum of Total Stats	10
1011-505	SEARET BROTHERS	MODESTO	55552	Sum of Total Ibs	10
				mercury	0.1054
			92211-	,	
M14372	UNITED REFRIGERATION	PALM DESERT	0474	Sum of Total Stats	53
				Sum of Total lbs	
				mercury	0.496
			93703-		
M14464	FACSCO	FRESNO	0000	Sum of Total Stats	86
				Sum of Total lbs	
				mercury	1.3144
N444070			90232-	Course of Total Chata	10
M11073	HOWARD INDUSTRIES	CULVER CITY	0000	Sum of Total Stats Sum of Total Ibs	46
				mercury	0.3844
M15187	BUCKLEY PARNELL HEAT & AIR	CITRUS HEIGHTS	95621	Sum of Total Stats	20
10113107	BOCKLET PARNELL HEAT & AIR	CITKOS HEIGHTS	93021	Sum of Total lbs	20
				mercury	0.2356
M13877	CHIMNEY KRAFT	CRESCENT CITY	95531	Sum of Total Stats	26
10113077			55551	Sum of Total lbs	20
				mercury	0.372
			93455-	,	
M14381	UNITED REFRIGERATION	SANTA MARIA	1058	Sum of Total Stats	37
				Sum of Total lbs	
				mercury	0.434
			95827-		
M11725	RSD	SACRAMENTO	2104	Sum of Total Stats	63
				Sum of Total lbs	
				mercury	1.0292
M15198	MATRIX HG, INC.	CONCORDIA	94518	Sum of Total Stats	24

				Sum of Total lbs mercury	0.4154
M14663	ALLIED REFRIGERATION	SAN BERNADINO	92410- 0000	Sum of Total Stats Sum of Total Ibs mercury	0.434
M14605	AIR COLD-A FERGUSON ENTERPRISE	EL CAJON	92020	Sum of Total Stats Sum of Total lbs	41
M12770	DAN GOETZ WHOLESALE OUTLET INC	SANTA ROSA	95407	mercury Sum of Total Stats Sum of Total Ibs mercury	0.4278
M14371	UNITED REFRIGERATION	OXNARD	93036- 8916	Sum of Total Stats Sum of Total Ibs mercury	0.1488
M14341	KERN COUNTY SPECIAL WASTE FACILITY	BAKERSFIELD	93308- 4531	Sum of Total Stats Sum of Total Ibs mercury	0.3286
M14571	GEARY PACIFIC SUPPLY	NORTH HIGHLANDS	95660- 5701	Sum of Total Stats Sum of Total Ibs mercury	1.4632
M14286	COUNTY OF VENTURA-	VENTURA	93009- 1650	Sum of Total Stats Sum of Total Ibs mercury	0.0372
M15948	BILL HOWE HEATING & AIR	SAN DIEGO	92110	Sum of Total Stats Sum of Total Ibs mercury	0.2666
M16222	AAA AIR & HEATING	FRESNO	93727	•	0.4464

M15041	MAKI HEATING & AIR CONDITIONING, INC.	AUBURN	95603	Sum of Total Stats	24
				Sum of Total lbs	
				mercury	0.2046
			91331-		
M16041	Baker Distributing Co.	ΡΑϹΟΜΙΑ	0000	Sum of Total Stats	35
				Sum of Total lbs	
				mercury	0.5828
			95815-		
M11276	RSD	SACRAMENTO	3216	Sum of Total Stats	45
				Sum of Total lbs	
				mercury	0.682
			91311-		
M16043	Baker Distributing Co.	CHATSWORTH	0000	Sum of Total Stats	24
				Sum of Total lbs	
				mercury	0.2232
			92705-		
M14379	UNITED REFRIGERATION	SANTA ANA	4705	Sum of Total Stats	25
				Sum of Total lbs	
				mercury	0.3472
M14086	D & D PLUMBING HEATING & COOLING	VACAVILLE	95687	Sum of Total Stats	1
				Sum of Total lbs	
				mercury	0.0062
			94070-		
M14375	UNITED REFRIGERATION	SAN CARLOS	5316	Sum of Total Stats	121
				Sum of Total lbs	
				mercury	2.4986
M16771	Baker Distributing Company	IRWINDALE	91706	Sum of Total Stats	63
				Sum of Total lbs	
				mercury	0.7006
M15189	GENIE AIR CONDITIONING & HEATING, INC	VAN NUYS	91411	Sum of Total Stats	9
				Sum of Total lbs	
				mercury	0.248
M14587	SLAKEY BROTHERS	SALINAS	93901	-	9

				Sum of Total lbs	
				mercury	0.0682
M12660	Baker Distributing Co.	SAN JOSE	95131- 2108	Sum of Total Stats Sum of Total Ibs mercury	52 0.837
M14575	SLAKEY BROTHERS	CHICO	95927		62 0.5952
M14468	JOHNSTONE SUPPLY CO	SANTA ANA	92707- 0000	Sum of Total Stats Sum of Total Ibs mercury	79
M14921	NEVADA COUNTY H.H.W. FACILITY	GRASS VALLEY	95949	Sum of Total Stats Sum of Total Ibs mercury	74 0.8246
M12655	Baker Distributing Co.	SANTA ROSA	95407- 0000	Sum of Total Stats Sum of Total Ibs mercury	26
M11288	RSD	SAN DIEGO	92111- 1110	Sum of Total Stats Sum of Total Ibs mercury	42
	RSD 25	SAN DIEGO	92111- 1110	Sum of Total Stats Sum of Total Ibs mercury	35
M11289	RSD	SAN DIEGO	92111- 1110	Sum of Total Stats Sum of Total Ibs mercury	37 0.6758
	RSD 25	SAN DIEGO	92111- 1110	Sum of Total Stats	26

				Sum of Total lbs	
				mercury	0.5022
M13190	TRANE PARTS CENTER	ROCKLIN	95677- 0000	Sum of Total Stats Sum of Total Ibs mercury	39
M14376	UNITED REFRIGERATION	SAN DIEGO	92123- 1403	Sum of Total Stats Sum of Total Ibs mercury	23 0.3596
M15599	RAHAC HTG & COOLING INC.	GLENDALE	91201- 2305	Sum of Total Stats Sum of Total Ibs mercury	9
M14529	AMERICAN REFRIGERATION SUPPLIES INC.	CORONA	92880- 0000	Sum of Total Stats Sum of Total Ibs mercury	40
M14608	FERGUSON HEATING & COOLING	AZUSA	91702		28 0.2852
M12545	UNITED REFRIGERATION	IRWINDALE	91706- 2085	Sum of Total Stats Sum of Total Ibs mercury	14 0.124
M11362	RSD	REDDING	96002- 1369	Sum of Total Stats Sum of Total Ibs mercury	56
M12495	JOHNSTONE SUPPLY CO	FRESNO	93727- 0000	Sum of Total Stats Sum of Total Ibs mercury	35
M15894	GOODMAN DISTRIBUTION, INC.	ROSEVILLE	95678-	Sum of Total Stats	53

			5935			
				Sum of Total lbs		
				mercury	0.5704	
M14633	CALIFORNIA COOLING SUPPLY	VAN NUYS	91405	Sum of Total Stats	34	
				Sum of Total lbs		
				mercury	0.4216	
Total Sum of Total Stats						
Total Sum of Total lbs mercury						